



TABLE OF CONTENTS



Commonly Used Acronyms	2
Purpose & Element Overview	3
Airside Element	8
Utilities & Landside Element	19
Terminal Element	35
MSC Element	44
Tenant Improvement Element	48
Program Cost Summary	53
SBE / LBE / DBE / MWBE	55

As a covered entity under Title II of the Americans with Disabilities Act, the City of Los Angeles does not discriminate on the basis of disability and, upon request, will provide reasonable accommodation to ensure equal access to its programs, services and activities. Alternative formats in large print, braille, audio, and other formats (if possible), will be provided upon request.

COMMONLY USED ACRONYMS



ADA	Americans with Disabilities Act	LADWP	Los Angeles Department of Water & Power
AOA	Airfield Operations Area	LAWA	Los Angeles World Airports
CBP	Customs & Border Patrol	MSC	Midfield Satellite Concourse
CGMP	Component Guaranteed Maximum Price	NTP	Notice to Proceed
CTA	Central Terminal Area	PBB	Passenger Boarding Bridge
EAC	Estimate at Completion	PDG	Planning & Development Group
EIR	Environmental Impact Report	RON	Remain Over Night
FAA	Federal Aviation Administration	RSA	Runway Safety Area
FIS	Federal Inspection Services	SSCP	Security Screening Checkpoints
FLSS	Fire & Life Safety Systems	TBIT	Tom Bradley International Terminal
IT LADBS	Information Technology Los Angeles Department of Building and Safety	TIA	Time Impact Analysis

ELEMENT OVERVIEW





Purpose

This report is a tool to provide status of the Capital Projects for the Planning & Development Group. The report is divided into Elements; and includes a status update for active projects followed by the schedule, budget and change order summary. The Program Wide tab includes the budget summary and contractor participation summary.



Airside Element

The Airside Element consists of multiple projects necessary for accommodating the movement of aircraft between the north and south airfields; reconfiguring traffic movement to accommodate the modernization programs; and provide airfield improvements as required by Airfield Operations, the FAA and other Federal and State regulatory agencies.

ELEMENT OVERVIEW (Continued)





Utilities and Landside Element

These capital improvement projects implement roadway, landside, utility and infrastructure enhancements that support the Terminal and Airport operations within the CTA and include: roadway enhancements focused on improving the passenger experience within the CTA; and landside improvements, typically related to public transportation access, warehouse and cargo areas, access roads and perimeter fencing.



Terminal Element

Most of LAX's terminals have served their purpose without major renovations or modernization efforts for years. As needs change, the terminal spaces and structures need repairs, upgrades, modernization, and standardization to satisfy these changing demands. The Terminals Element is focused on implementing these necessary improvements in specific terminals and/or across multiple terminals.

ELEMENT OVERVIEW (Continued)





MSC Element

The MSC will function primarily as an international departure and arrival concourse. The MSC will have a flexible flight line allowing it to accommodate both wide and narrow body aircraft.



Tenant Improvements Element

Many terminal improvements are managed directly by the airlines and concession stakeholders. LAWA adopts an oversight role for these improvements, ensuring that these renovations improve or enhance the customer experience, adhere to the Design and Construction Handbook and maintain strict safety and security mandates. The projects reported within this section may be in various stages, e.g. planning, design or construction.

PROJECT STATUS OVERVIEW



User's Guide – Project Status Section

The projects reported within each Element are categorized into one of the following three categories.

Projects in Planning

Projects in this category are in the Planning stage and are undergoing conceptual design. These projects are characterized by an orange-bar and each project identifies the scope of work and a narrative describing current status or issues. Once the conceptual design has sufficiently progressed, these projects will be transferred from this category into the Projects in Development or design category.

Projects in Design

Projects in this category are in the Design or Bid stage and do not yet have an awarded construction contract. These projects are characterized by a green-bar and each project presents the scope of work and a narrative describing current status or issues. Once a construction contract is awarded, these projects will be transferred from this category into the Projects in Construction category.

Projects in Construction

Projects in this category have an awarded construction contract and are characterized by a blue-bar. Each project in this category presents the scope of work, a progress narrative, a Budget and Schedule graphic to depict progress and a narrative describing the current status or issues.

PROJECT STATUS OVERVIEW



Project Description

The narrative provides a summary overview of the project scope.



Recent Project Achievements

This section highlights project achievements during the reporting period.

Budget Status

This section discusses the project's budget performance.

Schedule Status

The section discusses the project's schedule performance.

Status Section

Calculated as Incurred divided by Estimate at Completion (EAC), this pie chart depicts the percentage incurred for the expected cost.

Construction Cost

Calculated as Incurred divided by Construction
Contract value, this pie chart depicts the percentage incurred for the construction contract.

Construction Duration

Calculated as Days Elapsed divided by construction contract duration, this pie chart depicts the percentage of contract time elapsed.

Contingency

This pie chart describes the percentage of contingency already allocated and the remaining amount.

Note: Funds not used are returned to the Program Unallocated Contingency account.

*Costs are rounded off to the nearest dollar

As of November 1, 2015

Status

Completion Variance to Baseline Finish (David)

This area presents the schedule information for key project milestones

This area presents the schedule information for key project milestones and provides a status indicator for whether it is ahead of schedule, behind schedule or on-time.

Airside Element: Projects in Planning





LAX Special Equipment Storage Facilities

This project constructs two prefabricated steel buildings to store vehicles and equipment for the Fire Department, Airfield Operations and Airport Police. This facility will include 6 parking bays, restrooms, fire sprinklers, ventilation, electrical, IT and necessary methane mitigations. Site improvements would include grading, retaining wall, AOA fencing and access gate, asphalt paving and drainage.

Staff is finalizing the implementation plan in coordination with the Stakeholders. An Executive Management presentation to determine next steps is being scheduled.




Maintenance Facility Relocation

This project involves the phased relocation and consolidation of five existing Facilities Maintenance and Utilities facilities and the Procurement Services Warehouse. Work includes site improvements, offices, shops, storage facilities, fleet and employee parking with electric vehicle chargers, airport operation area fencing and access post(s).

Staff is finalizing the implementation plan in coordination with the Stakeholders.

Airside Element: Projects in Design





Taxiway C-14

The project consists of the construction of a new Taxiway C14, airside vehicle service road and the associated enabling projects that will provide unimpeded taxiway flow between the north and south airfields as well as a dual parallel taxiway capability for the North Runway complex. The project will include demolition and/or relocation of existing facilities such as Remain Over Night (RON) parking, water deluge tank, hangar facilities, electrical vault, and other infrastructures as enabling projects to facilitate the construction of Taxiway C14. Access along the existing landside roadway at Coast Guard Road and the tunnel roadway at World Way West may be affected by the construction of Taxiway C14.

Through February 2018, the designer commenced developing the 90% plans, which are anticipated in March 2018. The design is anticipated to complete and be ready for bidding in the 2nd quarter of 2018.



North Airfield Exit Taxiways

The North Airfield Exit Taxiway project consists of the construction of two acute-angled exit taxiways that cross within the western third of Runway 6R-24L for west flow operations and two acute-angled taxiways that cross within the eastern third of Runway 6R-24L for east flow operations. The exit taxiways also include connector taxiways south of Runway 6R-24L to Taxiways E and D as applicable. The project also includes the demolition of Taxiways Y and Z, between Runways 6L-24R and 6R-24L, and the reconfiguration of Taxiway BB, south of the Runway 6R-24L.

During February 2018, Staff finalized the implementation plan with future Airfield initiatives and the CEQA/NEPA and EQ/EIR review process is underway. The designer selection process is anticipated to start in the 2nd quarter 2019.

Airside Element: Projects in Design





Taxiway A & B Improvements (Phases 1 - 3)

Taxiway A supports about 70% of the ground movement of jet aircraft at Van Nuys Airport. The existing Taxiway A and Taxiway B are deteriorating and it is no longer economical or practical to continue maintaining the pavement. This project rehabilitates the pavement, including grading, pavement markings, airfield lighting and airfield signage, where applicable.

During February 2018, the project team reviewed the 60% design submittal with tenants and Van Nuys Staff. The designer commenced developing the 90% plans and anticipates completing them in March 2018. It is anticipated that construction bids for this first phase will be advertised in the second quarter of 2018 and design of the second phase will also commence at that time.



Taxiway D Extension between Taxiway C-14 and Taxiway AA

The proposed extension of Taxiway D will provide dual parallel taxiway capability for the entire length from north runway complex. Taxiway D will be extended from future Taxiway C-14 to the West End of the airfield. Taxiway D will be designed to accommodate Airplane Design Group (ADG) VI and Taxiway Design Group (TDG) 7 aircraft per the current Federal Aviation Administration (FAA) Advisory Circulars. Taxiway D Extension will be broken into two projects that will complete the full extension of Taxiway D.

During February 2018, the design team continued the geotechnical field investigation work. Staff finalized the implementation plan with future Airfield initiatives. The design is anticipated to commence late in the 4th quarter of 2018.

Airside Element: Projects in Design





Runway 7R-25L Rehabilitation

This project involves the reconstruction of Runway 7R-25L, Taxiway H and associated exit taxiways deteriorated concrete pavement to extend the useful life and minimize airfield operational impacts.

Proposals for design services were received in December 2017 and interviews were conducted in January 2018. Staff will prepare a recommendation for contract award by the second quarter of 2018.

AIRSIDE ELEMENT PROJECTS IN DELIVERY Taxiway T - Phase 2



Project Description

The Phase 2 of the Taxiway T project consists of the completion of the remaining pavement Northern Taxiway portion and utility work to achieve continuous alignment of Taxiway T between Taxiway C to the south and Taxiway D to the north.



Recent Project Achievements


Through February 2018, the contractor placed the remaining 400 cubic yards of econocrete required for the first phase site work. In addition, the contractor commenced placing Portland Cement Concrete and the excavating the trenches required for underground utilities and drainage.

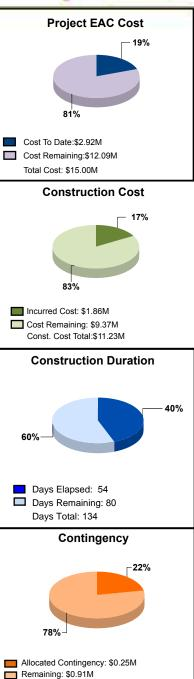
Budget Status

The project is trending on budget.

Schedule Status

The project is tracking to schedule. The contractor has indicated there is a schedule impact resulting from the rainfall in February 2018 and is assessing the delay.





Total Contingency: \$1.16M

AIRSIDE ELEMENT PROJECTS IN DELIVERY Runway 25R Reconstruction



Project Description

This project is a result of LAWA's decision to descope components from the Runway 7L-25R Safety Improvement and Pavement Rehabilitation Project on January 31, 2017. The repackaged scope comprises the following:


- Reconstructing a 100-foot wide keel section of Runway 25R extending from Taxiway F to Taxiway G;
- Reconstructing the 50-foot wide main wheel gear section of Runway 25R from Taxiway G to Taxiway N;
- Reconstructing the Runway 25R/Sepulveda Tunnel cap structure;
- Constructing the Taxiway B17 connection to Taxiway C; and
- Installing new airfield lighting and other miscellaneous items.

Recent Project Achievements

Through February 2018, the contractor completed demolition of existing runway pavement and continued placing Asphalt Concrete base, Portland Cement Concrete and light cans and conduits. In addition, the contractor continued saw-cutting, demolition and removal of the existing Sepulveda Bridge.

Budget Status

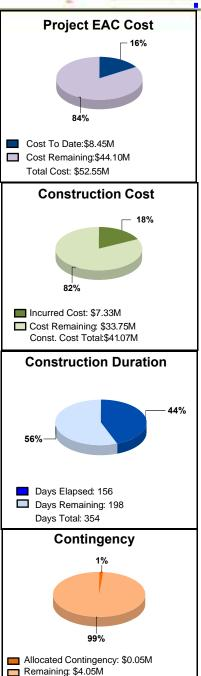
The project is trending on budget.



Schedule Status

The project is currently three-weeks behind schedule, due to the delay in the Test Section construction which also impacted the runway closure start date. The project team and contractor are working to mitigate the delay.

s of:February 28	Status	Construction Start	Construction Finish	Variance to BL Finish
Runway 25R Reconstruction (Construction)			100000000000000000000000000000000000000	
Runway 25R Reconstruction - Construction NTP	Started	25-Sep-17		
Runway 25R Reconstruction - Substantial Completion	0		5-Jul-18	-21
Awaiting NTP Target Milestone On-Time Status Behind Schedule Requires Mitigation	¥.	7		



Total Contingency: \$4.10M

AIRSIDE ELEMENT PROJECTS IN DELIVERY

Airport Surface Management System



Project Description

The Airport Surface Management System (ASMS) will provide the essential airfield situational awareness and business intelligence needed to effectively predict, detect and respond to critical operational issues and to realize opportunities for operational improvement, such as increased taxiing efficiencies and optimized gate utilization.

Recent Project Achievements

Through February 2018, the contractor provided multiple sessions of end-user training including system accessibility, features, screen management, data capture and statistical report generation.

Budget Status

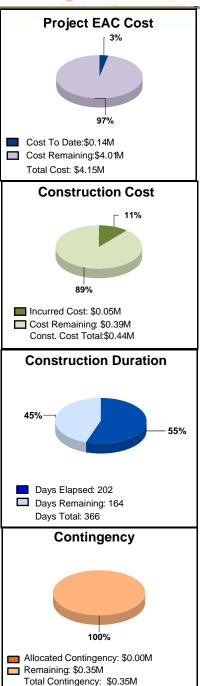
The project is trending on budget. The contractor will submit pay requests as phases are completed.



Schedule Status

The project is currently tracking 50-days behind schedule, due to the project review and permitting process requiring more time than anticipated. The project team is working with the contractor to identify and attempt to mitigate any additional delay.

As of:February 28	Status	Construction Start	Construction Finish	Variance to BL Finish
Airport Surface Management System (Construction)				
Airport Surface Management System - Construction NTP	Started	10-Aug-17		
Airport Surface Management System - Substantial Completion	0		30-Sep-18	-50
Awaiting NTP Target Milestone On-Time Status Behind Schedule Requires Mitigation	V-			



AIRSIDE ELEMENT PROJECTS IN DELIVERY BUDGET OVERVIEW AS OF: 2/28/2018



		(dollars in th	nousands)				
Status	Description	Baseline Budget	Current Budget	Committed to Date	Incurred to Date	Estimate at Completion (EAC)	Variance (Current Budget-EAC)
	Capital Budget 1	·					
Closed	Taxilane 'S'	174,980	162,053	162,053	162,053	162,053	0
Closed	Taxilane 'T' - Enabling	23,564	21,726	21,726	21,726	21,726	0
Closed	Taxilane 'T' - Phase 1	56,479	50,240	50,240	50,240	50,240	0
Active	Taxilane 'T' - Phase 2	15,413	15,409	12,412	2,917	15,003	406
Closed	Qantas Hangar Demolition	27,758	18,805	18,805	18,805	18,805	0
Closed	Associated Projects	1,340	2,330	2,330	2,330	2,330	0
Closed	Crossfield Taxiway Project	177,760	137,931	137,931	137,931	137,931	0
Closed	LAX Aircraft Rescue and Fire Fighting Facility	14,190	14,155	14,155	14,155	14,155	0
Closed	Construction Support Facilities	14,790	0	0			0
Closed	American Airlines Settlement	27,250	21,428	21,428	21,428	21,428	0
	Subtotal: Capital Budget 1	533,524	444,077	441,080	431,585	443,671	406
	Capital Budget 2						
Closed	ONT Runway 8L/26R RSA Improvement	4,467	4,112	4,112	4,112	4,112	0
Closed	Pavement Management Program - VNY Taxilane A2 Rehabilitation and RSA Improvements	7,970	5,065	5,065	5,065	5,065	0
Closed	Pavement Management Program - VNY Taxilane A2 Rehabilitation - Phase 2	2,933	2,521	2,521	2,521	2,521	0
Closed	VNY Runway 16R Rehabilitation	20,483	17,765	17,765	17,765	17,765	0
Closed	Taxilane D-10 Reconstruction	9,062	7,456	7,456	7,456	7,456	0
Closed	AOA Perimeter Fence - Phase 4	6,506	4,722	4,722	4,722	4,722	0
	Subtotal: Capital Budget 2	51,421	41,641	41,641	41,641	41,641	0

^{2.} This report is for project management purposes only. Amounts shown above as "Incurred to Date" for projects may reflect aggregate amounts for multiple project components tracked in LAWA's financial system. These amounts may differ from those reflected in LAWA's accounting systems, due to the timing of expense recognition or other accounting practices, and should not be relied upon for investment purposes.

AIRSIDE ELEMENT PROJECTS IN DELIVERY BUDGET OVERVIEW AS OF: 2/28/2018



		(dollars in th	nousands)							
Status	Description	Baseline Budget	Current Budget	Committed to Date	Incurred to Date	Estimate at Completion (EAC)	Variance (Current Budget-EAC)			
	Capital Budget 3									
Active	Runway 25R Reconstruction	56,207	56,207	45,891	8,454	52,555	3,652			
Close-out	Runway 7L-25R Safety Area Improvements and Pavement Rehabilitation	163,151	163,151	143,711	112,262	145,197	17,953			
Close-out	West Aircraft Maintenance Area	100,654	100,654	89,449	88,290	97,874	2,780			
Closed	Runway 25L Safety Area Improvements and Temporary Repairs	23,745	17,244	17,244	17,244	17,244	0			
Close-out	Runway 6L-24R RSA Improvements and Rehabilitation	40,371	40,371	33,273	31,869	33,520	6,851			
Close-out	Runway 6R-24L Safety Area Improvements	72,324	72,324	62,087	60,834	63,944	8,380			
Active	Airport Surface Management System	4,500	4,500	531	136	4,150	350			
	Subtotal: Capital Budget 3	460,952	454,451	392,186	319,089	414,484	39,966			
	Airside Element: Total	1,045,897	940,169	874,907	792,315	899,796	40,372			

^{2.} This report is for project management purposes only. Amounts shown above as "Incurred to Date" for projects may reflect aggregate amounts for multiple project components tracked in LAWA's financial system. These amounts may differ from those reflected in LAWA's accounting systems, due to the timing of expense recognition or other accounting practices, and should not be relied upon for investment purposes.

AIRSIDE ELEMENT PROJECTS IN DEVELOPMENT BUDGET OVERVIEW AS OF: 2/28/2018



	(dollars in thousands)								
Status	Description	Estimate	Current Budget	Committed to Date	Incurred to Date	Estimate at Completion (EAC)	Variance (Current Budget- EAC)		
	Projects in Development								
	Taxiway C14	95,600	TBD	4,431	1,372	TBD	TBD		
	North Airfield Exit Taxiways	130,000	TBD	0	0	TBD	TBD		
	VNY Taxiway A & B - (Phases 1 - 3)	56,700	TBD	1,951	1,303	TBD	TBD		
	Taxiway D Ext Taxiway C-14 to Taxiway AA	43,274	TBD	336	36	TBD	TBD		
	Runway 7R-25L Rehabilitation	TBD	TBD	0	0	TBD	TBD		
	Airside Element: Projects in Development	325,574	TBD	6,718	2,711	TBD	TBD		

^{2.} This report is for project management purposes only. Amounts shown above as "Incurred to Date" for projects may reflect aggregate amounts for multiple project components tracked in LAWA's financial system. These amounts may differ from those reflected in LAWA's accounting systems, due to the timing of expense recognition or other accounting practices, and should not be relied upon for investment purposes.

AIRSIDE ELEMENT CHANGE ORDERS MONTH OF: 2/28/2018



Project Contract	Change Order No	< \$150K	\$150K - \$1Mil	> \$1Mil	Description
AIRSIDE ELEMENT					
DA-5051 - RUNWAY 7L-25R SAF	ETY AREA IMPROV	EMENTS PAVEMENT	REHAB PROJECT (DA-	5051)	
2/6/2018 DA-5051	0018	\$89,897			Deletion of Phases 6A and 6B, Recommended Electrical Spare Parts, Investigation and Repair of SD Line, Lighting and Signage Material Turnover (Notice of Termination for Convenience) and AC Removal and 2" Drain Line Re-installation. Recommended Electrical Spare Parts - Cancellation. (Credit)
DA-5227 - RUNWAY 25R RECON	STRUCTION (DA-5	227)			
2/28/2018 DA-5227	0002	\$8,136			Procurement of 6'x8' MH Frame and Cover, (Zero Changes to Contract) - Revise P-403 References to P-401, Revisions to P-401 Technical Specification and Phase 1 Time Extension - Weather Delay.

UTILITIES & LANDSIDE ELEMENT: Projects in Planning





Power Distribution Facility

This initiative will provide for a new Power Distribution Facility and associated power distribution duct banks and infrastructure to meet the future power demands as noted in the LAX Utilities Infrastructure Plan. Additionally, this facility will significantly mitigate the power anomalies and interruptions in the LADWP power distribution system that result in power interruptions to our terminals and buildings west of Sepulveda Blvd (primarily the CTA and West side).

Staff initiated the process to develop a Memorandum of Understanding with LADWP and an ordinance to utilize alternative delivery methods and competitive sealed proposals for this project in advance of the contract procurement process.





Drainage & Expansion Joint Seal Improvements for Parking Structures 1,3 & 6 - Phase 2

This project will repair and/or replace the expansion joint seals and drainage systems within Parking Structures 1, 3 & 6 at LAX to prevent future leaking through the deck slabs and ponding of water on the surfaces. The scope of work includes replacing expansion joint seals and covers, replacing drainage piping, making improvements to the garage decks to correct surface drainage, and sealing the upper decks of the parking structures.

The project team identified issues with the construction bids received during the bidding phase. The project team is working through those issues and anticipates commencing construction late in the first quarter of 2018.



Secured Area Access Post - Westside

This project will construct a new Secured Area Access Post (SAAP) on World Way West as a permanent replacement to Post 21 and to provide AOA access for the west side of LAX. This new SAAP will serve as a prototype for future SAAPs.

The design activities are anticipated to complete in the fourth quarter of 2018. This project will likely be designed as a stand-alone project and will be constructed with the Continental G.O. Building Demolition project.





Bradley West Traffic Mitigation - Sepulveda Boulevard and Imperial Highway

This project will add a second northbound right turn lane on Sepulveda Boulevard at eastbound Imperial Highway in order to comply with the EIR for the Bradley West Project.

The CalTrans encroachment permit is delayed, which has impacted the overall design schedule for this project. Traffic studies, preliminary design and coordination activities are underway with CalTrans to develop the project scope and mitigate potential environmental issues. These coordination activities are anticipated to continue through the second quarter of 2018. The Arbor Vitae at Aviation Boulevard intersection improvement will be implemented by the Landside Access Modernization Program team.



Fire Drill Facility Recommissioning

This project will return the LAX Fire Drill Training Facility to full operation for live jet fuel fire training exercises in order to comply with FAA regulations. The scope of work includes removal of the remaining two underground storage tanks, all underground fuel piping, the original wastewater pretreatment system and remaining motor control and electrical panels. New infrastructure will include above ground storage tanks for jet fuel, waste fuel, water storage and a wastewater pretreatment system. New electrical panels and a new controls system will also be installed.

The project team is finalizing the design and has commenced the administrative process to issue the Request for Construction Bids. It is anticipated this documentation will be presented in the third quarter of 2018.





CTA Exterior Pedestrian Wayfinding and Signage Project

This project seeks to enhance passenger experience throughout LAX by developing exterior wayfinding signage alternatives to create a uniform, effective signing system for pedestrians in the CTA.

The project team is finalizing the scope validation and construction of the static signs is scheduled to begin in the second quarter of 2018.



Continental G.O. Building Demolition

This project involves the demolition of the former Continental Airlines General Office (G.O.) Building. The scope of work includes hazardous material abatement, rectifying utilities serving adjacent facilities that are interconnected with utilities within the G.O. Building, and constructing new exterior wall skin in locations where removal of the G.O. Building will result in exposing walls of adjacent and connected buildings.

The project schedule was impacted by the EIR approval process. The design is progressing towards completion and it is anticipated that construction procurement activities will complete in the middle of 2018. This demolition project will likely be packaged with the Secured Area Access Post project.





Century Boulevard Vehicle Checkpoints

This project will construct permanent vehicle checkpoints at the entrance to the CTA on Century Boulevard to accommodate traffic accessing the lower and upper level roadways, including permanent shelters, lighting, and turnout lanes to provide an established working environment for APD staff and an attractive gateway into LAX for the traveling public.

The project schedule is delayed due to scope clarifications with the various stakeholders. The design and procurement phases have been re-sequenced to the third quarter of 2018.



Recycled Water Extension

This project will complete the Recycled Water (RW) piping and building connection infrastructure on the LAX campus to receive and distribute advanced treated recycled water to be produced at the Hyperion Water Reclamation Plant. Included will be the placement of 8800 feet of 12" RW piping and 1600 feet of 6" RW piping, along with the appropriate valves, meters, and system appurtenances necessary to convey advanced treated water across the LAX campus. Points of connection include, but are not limited to the Midfield Satellite Concourse, Bradley West, Central Utility Plant, Terminal 1.5, and Concourse 0.

The project team is validating the scope, construction delivery method assessment and coordinating with other construction efforts in and around the CTA.





CTA Domestic Water and Fire Water Pipe Replacement

This project will implement necessary improvements to increase reliability and redundancy within the domestic water system and mitigate the existing fire flow deficiencies at Terminals 1 through 8.

The project team is validating the scope, construction delivery method assessment and coordinating with other construction efforts in and around the CTA.



CTA Chilled Water & Heating Hot Water Distribution Rehab. - Phase 1

This project is the first phase of a larger project to remove all of the remaining asbestos-cement (AC or Transite) piping within the CTA. Phase 1 will remove the AC supply and return chilled water and heating hot water piping between the CUP and Terminal 1, and relocate them to the service access road south of the Theme Building and north on lower East Way to the same terminus. The piping will be changed to carbon steel and upsized for increased line capacity.

The project team is validating the scope, construction delivery method assessment and coordinating with other construction efforts in and around the CTA.

UTILITIES & LANDSIDE ELEMENT PROJECTS IN DELIVERY

Lot C Improvements



Project Description

This project will remodel the restroom facilities of the Lot C Bus Depot Building to meet current ADA requirements and reconstruct the access ramp between the parking lot and the building entrance to ADA standards. Related project work also includes updating the plumbing, electrical connection and fixtures in the Bus Depot.

The Bus Shelter scope is to remove and replace nine existing parking lot shelters. In addition, new shelters with solar lighting will be installed at six bus stop locations that do not currently have shelters. The project also includes procurement and installation of a separate shelter between Terminals 1 and 2 on the Departures level of the CTA. One salvaged shelter from Lot C will also be installed adjacent to the existing shelter at the employee stop.



Recent Project Achievements

The ADA construction effort at the Bus Depot is complete. The Landside Access Modernization Program team is revising the Lot C site configuration, which is reducing the number of bus shelters and changing their location.

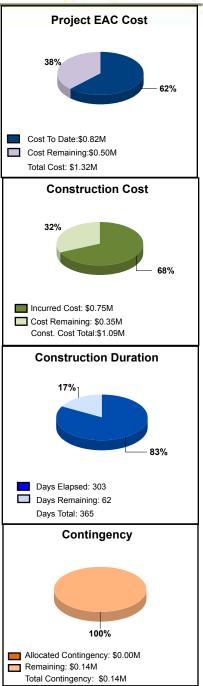
Budget Status

The project is currently over budget, due to unforeseen conditions at the Bus Depot building and additional LAWA Maintenance construction resources. This negative variance may be partially off-set by a reduction in the number of shelters that may result from the LAMP team reconfiguration of the site.

Schedule Status

Due to the required reconfiguration of Lot C and the coordination with the Landside Access Modernization Program team and their contractor, the project is delayed, when compared to the original implementation schedule,

As of February 28	Status	Construction Start	Construction Finish	Variance to BL Finish
Lot Comprovements (Construction)	4			
Last C Improvements - ADA Improvements - Construction NTF	Started	1-Nov-15		
Lot Cimprovenents - ADA Improvements - Substantial Completion	Complete		26-Feb-16	
Lot Comprovements - Bus Shelter - Construction NTP	Started	3-May-17		
ant Conservements - But Sheller - Substantial Completion	0	1	55 Apt-18	
Accepted 1/179 Taryet Missaine Setunctionatum On-Time Recurrent/Repairms		4		



UTILITIES & LANDSIDE ELEMENT PROJECTS IN DELIVERY RON West Electrification Project



Project Description

This project provides the electrical infrastructure and equipment to support implementation of nine 400 HZ fixed ground power units and infrastructure to support seven future electric battery charging stations, resulting in emission reductions.

Recent Project Achievements

During February 2018, the new LADWP electrical stations were energized. The contractor will perform start-up and commissioning testing through mid-March 2018.


Budget Status

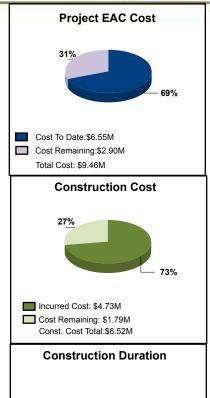
The project is trending on budget.



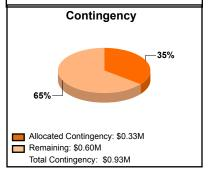
Schedule Status

The project is 304 days delayed, primarily due to LAWA directed changes requiring LADWP redesign. The project was further impacted by delays in installing the electrical cable and energizing the panels. The project is trending to complete in March 2018.









UTILITIES & LANDSIDE ELEMENT PROJECTS IN DELIVERY

Manchester Square / Belford Demolition - Phase 3



Project Description

This project will demolish 37 properties upon vacation of the current tenants located at/near the Manchester Square and Belford Square area. The demolition of these single and multifamily residential properties is required in order to minimize trespassing, vandalism and property management costs.



Recent Project Achievements

The first group of 11 properties is complete. During February 2018, the contractor completed the third group of properties.

Also in February 2018, another 4 properties were added to the second group. These additional properties are not expected to impact the schedule or the budget.

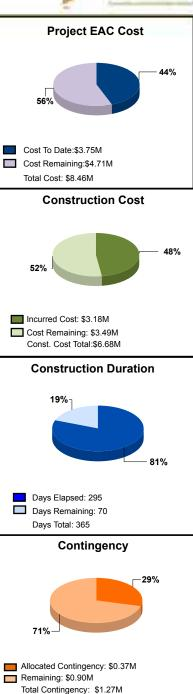
Budget Status

The project is trending on budget. The contractor will submit pay requests as batches of demolitions are completed.

Schedule Status

The project is tracking to schedule.

As of:February 28	Status	Construction Start	Construction Finish	Variance to 81 Finish
Manchester Square / Bellinca Demoittlass - Praise 3 (Construction).				
Marchester Square / Belland Demolition - Phase 3 - Overall Project NTP	Storted	9-May 17		
Manaheme: Square / Bettoni Sermilitan - Phase 5 - illosa 1.	Comptitie	9-May 17	54.849-17	
Manchester Square / Betford Cernolition - Phase 3 - Group 2 NTP	Started	38-58p-17		
Management Square / Bellinst Demolition - Place 8 - Group 2 Substantial Completion	0.		8-May-18	
Menchester Square / Belford Demobilion - Phase 3 - Group 9	Complete	23-0d-17	16-848-18	
Statem Statem Target Microsop Critica Regards Microsop				



UTILITIES & LANDSIDE ELEMENT PROJECTS IN DELIVERY ADA Improvements - Phase 3



Project Description

This project will improve accessibility at quasi-public buildings at LAX, including Administration West Building, Administration West Low Rise Building, Badging Building,

Telecommunications Building, Flight Path Learning Center and Post Way Accessible Route. These improvements are focused on parking spaces, curb ramps and sidewalks.

Recent Project Achievements

During February 2018, the contractor completed all improvements and declared substantial completion.

Budget Status

The project is trending on budget. The contractor will submit the final pay requests in accordance with the final acceptance process.

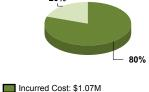
Schedule Status

The contractor completed all improvements ahead of the original schedule and declared substantial completion on February 23, 2018.



s of:February 28	Status	Construction Start	Construction Finish	Variance to BI Finish
ADA improvements - Phase 3 (Construction)				
ADA Improvements - Phase 3 - Construction NTP	Started:	20-166-17		
ADA Improvements - Phase 3 - Substantial Completion	Complete		23-Feb-18	
Setur Awaring hith Target Blocking Dn.Tares Seture Becomes Mitgation	# #3	F-1 1-3		

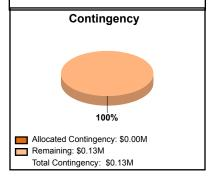




Construction Duration

Cost Remaining: \$0.26M Const. Cost Total:\$1.33M

This project declared substantial completion on February 23, 2018



UTILITIES & LANDSIDE ELEMENT PROJECTS IN DELIVERY North Central Outfall Sewer (NCOS) Connection



Project Description

This project will capture the storm water flow in LAX's central/southwest area know as the Imperial Watershed and meet the requirements set forth in MOU between LAWA and the Los Angeles Bureau of Sanitation (LA SAN). Scope of work includes a new connection from LAX Pershing/Imperial Detention Basin to the North Central Outfall Sewer (NCOS) Interceptor.

Recent Project Achievements

During February 2018, the contractor obtained the LADBS grading and shoring permits and commenced excavation and shoring pile installation activity at the new pump station.


Budget Status

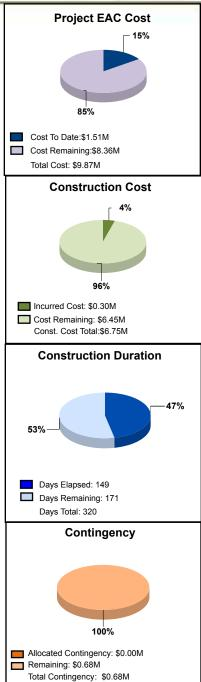
The project is trending on budget.



Schedule Status

The project is tracking to schedule, though the contractor has indicated that a delay may occur with regards to obtaining permits and LAWA added LADWP scope. The project team and the contractor are reviewing the impact to attempt to mitigate the delay.





UTILITIES & LANDSIDE ELEMENT PROJECTS IN DELIVERY CTA Departure & Arrival Levels Security Bollards Phase 2



Project Description

The purpose of this project is to provide additional passenger security by installing approximately 1,800 K-rated (crash-rated) bollards on the Departures (779 bollards) and Arrivals (967 bollards) levels in the Central Terminal Area (CTA) and Commercial Median Islands.

Recent Project Achievements

The Board awarded the contract in January 2018 and approved the project budget. Staff issued NTP on February 14, 2018 and the contractor commenced mobilizing material and equipment to the site.

Budget Status

The project is trending on budget.



Schedule Status

The project is tracking to schedule. Staff issued NTP on February 14, 2018.

s of February 28	Status	Construction Start	Construction Finish	Variance to BL Finish
CTA Departure & Arrival Levels Security Bollands Phase Z (Construction)				
CTA Degiarture & Annual Levels Sequity Bollands Phase 2- Construction MTP	Started	14-Feb-18		
CTA Departure & Arrival Levels Security Bollands Phase 2 - Substantial Completion			10-Bec-18	. 0
Avasting hittle Target Milestone On Tives Secure Milestone Secure Milestone	<i>p</i> :		-	



UTILITIES & LANDSIDE ELEMENT PROJECTS IN DELIVERY BUDGET OVERVIEW AS OF: 2/28/2018



		(dollars in th	nousands)							
Status	Description	Baseline Budget	Current Budget	Committed to Date	Incurred to Date	Estimate at Completion (EAC)	Variance (Current Budget-EAC)			
	Capital Budget 1									
	Central Utility Plant Program									
Closed	Central Utility Plant	423,835	393,633	393,633	393,633	393,633	0			
	Subtotal: Central Utility Plant Program	423,835	393,633	393,633	393,633	393,633	0			
	Infrastructure Program									
Closed	Airport Response Coordination Center (ARCC)	8,175	13,723	13,723	13,723	13,723	0			
	Subtotal: Infrastructure Program	8,175	13,723	13,723	13,723	13,723	0			
	Subtotal: Capital Budget 1	432,010	407,356	407,356	407,356	407,356	0			
	Capital Budget 2									
	Landside Program									
Close-out	New Face of CTA – Phase 2	70,528	75,651	73,047	73,044	73,049	2,602			
Close-out	Second Level Roadway Expansion Joint and Deck Repairs	18,900	35,442	34,923	34,923	34,923	519			
Closed	Coastal Dunes Improvement Project	3,000	2,140	2,140	2,140	2,140	0			
Closed	Manchester Square / Belford Demolition Program	1,981	1,249	1,249	1,249	1,249	0			
Closed	Jenny Lot Site Modifications	7,233	6,725	6,725	6,725	6,725	0			
	Subtotal: Landside Program	101,642	121,207	118,084	118,081	118,086	3,121			
	Subtotal: Capital Budget 2	101,642	121,207	118,084	118,081	118,086	3,121			

^{2.} This report is for project management purposes only. Amounts shown above as "Incurred to Date" for projects may reflect aggregate amounts for multiple project components tracked in LAWA's financial system. These amounts may differ from those reflected in LAWA's accounting systems, due to the timing of expense recognition or other accounting practices, and should not be relied upon for investment purposes.

UTILITIES & LANDSIDE ELEMENT PROJECTS IN DELIVERY BUDGET OVERVIEW AS OF: 2/28/2018



		(dollars in th	nousands)				
Status	Description	Baseline Budget	Current Budget	Committed to Date	Incurred to Date	Estimate at Completion (EAC)	Variance (Current Budget-EAC)
	Capital Budget 3						
Closed	Manchester Square / Belford Demolition Program - Phase 2	1,941	865	865	865	865	0
Closed	Orange Line Busway (FlyAway Site)	1,059	416	416	416	416	0
Closed	Electrical, Communications and Water Utility Ext 5th Feeder Project	23,033	22,354	22,354	22,354	22,354	0
Close-out	Taxi Holding Lot Relocation	8,213	10,171	9,415	9,415	9,415	756
Close-out	CTA - Landside Accessibility Improvements - Phase 2	7,344	7,344	5,823	5,823	5,823	1,520
Closed	Airport Police Dispatch Remodel	1,113	880	880	880	880	0
Closed	Building Roof Replacement - Phase 2 (3)	2,787	2,238	2,238	2,238	2,238	0
Active	Lot C Improvements	946	946	1,187	825	1,323	(377)
Close-out	Construction Access Gates 21, 23 and 236	4,911	4,911	3,314	3,314	3,314	1,597
Closed	VNY Land Improvements - Building Demo	154	109	109	109	109	0
Close-out	CTA Departure Level Security Bollards	5,657	5,657	3,315	2,927	3,425	2,232
Close-out	Imperial Cargo Complex Water Main Replacement	9,545	9,545	7,765	5,728	7,801	1,744
Close-out	FLSS Replacement - Child Care Center & Telecommunication Building	1,393	1,393	874	874	874	519
Closed	Roofing Replacement - Support Facilities Phase 3	832	727	727	727	727	0
Active	RON West Electrification Project	9,732	9,732	8,867	6,555	9,459	273
Close-out	VNY Jet Center Underground Storage Tank (UST) Removal	637	637	371	371	371	266
Close-out	Drainage and Expansion Joint Seal Improvements for Parking Structures 1,3,6 & 7 - Phase 1 (Waterproofing)	4,935	4,935	3,034	3,011	3,143	1,792
Active	Manchester Square / Belford Demolition Program - Phase 3	9,671	9,671	7,368	3,747	8,459	1,212
Close-out	ADA Improvements - Phase 3	1,836	1,836	1,528	1,265	1,832	4
Active	North Central Outfall Sewer (NCOS) Connection	10,075	10,075	8,775	1,508	9,872	203
Active	CTA Departure & Arrival Levels Security Bollards Phase 2	32,519	32,519	26,873	418	29,892	2,626
	Subtotal: Capital Budget 3	138,333	136,961	116,098	73,370	122,592	14,367
	Utilities & Landside Element: Total	671,985	665,524	641,538	598,807	648,034	17,488

^{2.} This report is for project management purposes only. Amounts shown above as "Incurred to Date" for projects may reflect aggregate amounts for multiple project components tracked in LAWA's financial system. These amounts may differ from those reflected in LAWA's accounting systems, due to the timing of expense recognition or other accounting practices, and should not be relied upon for investment purposes.

^{3.} This budget is for Phase II work, and does not include the Phase I cost.

UTILITIES & LANDSIDE ELEMENT PROJECTS IN DELIVERY BUDGET OVERVIEW AS OF: 2/28/2018



(dollars in thousands)							
Status	Description	Estimate	Current Budget	Committed to Date	Incurred to Date	Estimate at Completion (EAC)	Variance (Current Budget- EAC)
	Projects in Development						
	Drainage & Expansion Joint Seal Improvements for Parking Structures 1, 3, 6 & 7 - Phase 2	Procurement In Progress	TBD	549	75	TBD	TBD
	Secured Area Access Post (SAAP) at World Way West	19,875	TBD	356	356	TBD	TBD
	Bradley West Traffic Mitigation - Sepulveda Boulevard and Imperial Highway	947	TBD	197	169	TBD	TBD
	Fire Drill Training Facility Recommissioning	Procurement In Progress	TBD	1,195	709	TBD	TBD
	CTA Exterior Pedestrian Wayfinding and Signage Project	Procurement In Progress	TBD	434	139	TBD	TBD
	Continental G.O. Building Demolition	22,574	TBD	837	466	TBD	TBD
	Century Boulevard Vehicle Checkpoints	2,077	TBD	285	192	TBD	TBD
	Recycled Water Extension	3,930	TBD	36	36	TBD	TBD
	CTA Domestic Water & Fire Water Replacement	TBD	TBD	0	0	TBD	TBD
	CTA Chilled Water & Heating Hot Water Distribution Rehab Phase 1	8,968	TBD	0	0	TBD	TBD
	Utilities & Landside Element: Projects in Development	58,371	TBD	3,889	2,142	TBD	TBD

Notes: 1. The Estimate Column provides an overall order-of-magnitude forecast of the total project cost. It is for planning purposes only and will vary as the scope is refined and the design is progressed. A project will move into the Element and a budget will be established when the Board of Airport Commissioners (BOAC) approves the scope.

^{2.} This report is for project management purposes only. Amounts shown above as "Incurred to Date" for projects may reflect aggregate amounts for multiple project components tracked in LAWA's financial system. These amounts may differ from those reflected in LAWA's accounting systems, due to the timing of expense recognition or other accounting practices, and should not be relied upon for investment purposes.

UTILITIES & LANDSIDE ELEMENT CHANGE ORDERS MONTH OF: 2/28/2018



Project Contract	Change Order No	< \$150K	\$150K - \$1Mil	> \$1Mil	Description		
UTILITIES & LANDSIDE ELEMENT							
No change orders were processed this reporting period.							

TERMINAL ELEMENT: Projects in Design





Airport Police Station & Facilities Program

This Project includes the redevelopment of approximately 12 Acres at the northeast corner of Westchester Parkway and Loyola Blvd for a new Airport Police Facility (APF). The redevelopment will include a new building, a new parking structure, and a series of new indoor & outdoor functional spaces for LAWA's Airport Police Division (APD).

During February 2018, the project team completed the proposal scoring and identified the qualified design/build team. Staff will prepare a recommendation to award the contract to present to the Board in April 2018.

TERMINAL ELEMENT PROJECTS IN DELIVERY TBIT Miscellaneous Build-out – Phase I



Project Description

This project will provide a total of 12 additional ticket counters to the ticketing level, Aisles A & C, of Tom Bradley International Terminal along with a conveyor belt extension to accommodate the new ticket counters. There will also be additional office spaces to house future airline tenants. The installation of the extended conveyor belt & ticket counter back wall monitors/LED signs will be performed by other vendors who are not under GSD's contract.



Recent Project Achievements

Through February 2018, the ticket counter mock-up was inspected and received preliminary approval. The contractor completed the counter back walls on schedule, enabling the baggage conveyor belt portion of the work to commence.

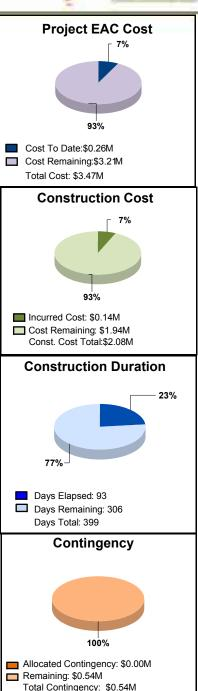
Budget Status

The project is trending on budget.

Schedule Status

The project is tracking to schedule.

As of:February 28	Status	Construction Start	Construction Finish	Variance to BL Finish
TBIT Miscellaneous Build-out - Phase 1 (Construction)				
TBIT Miscellaneous Build-out - Phase 1 - Construction NTP	Started	27-Nov-17		
TBIT Miscellaneous Build-out - Phase 1 - Substantial Completion	0		30-Dec-18	
Awaiting NTP Target Milestone On-Time Status Behind Schedule Requires Mitigation			7	



TERMINAL ELEMENT PROJECTS IN DELIVERY Terminal Cores and APM Interfaces



Project Description

This project will provide vertical circulation elements located on the eastern side of TBIT and the western end of the Terminal 6 headhouse and provide enhanced vertical circulation at T7 to accommodate and improve guest experience and circulation. It also provides connection to the Automated People Mover (APM) Stations and adjacent parking garages. Work includes limited Terminal demolition and renovation work to accommodate the new construction and temporary relocation of various Terminal functional operations and tenants. Other elements include structural accommodation for future baggage drops, additional office space, restrooms, and additional tenant/concession space. Additionally, the program may include possible direct access to the TSA security checkpoints in some locations.



Recent Project Achievements

LAWA selected Austin Commercial / AC Martin team to design and build the Terminal Cores and APM Interface project. The Board approved the design/build contract on January 18, 2018, followed by approval from the Travel, Trade and Tourism Committee on February 20, 2018 and the City Council on February 28, 2018.

Budget Status

Staff initiated the administrative process to include the project budget within this report. The pie charts will populate once the administrative process is complete.

Schedule Status

The project is tracking to schedule.

s of February 28	Status	Construction Start	Construction Finish	Variance to BL Finish
Terminal Euras & APM Interface (Construction)				
Terranal Cores & APM Intellace - Construction NTP		11-Mar-18		
TBIT Cores & APM Interface - Substantial Completion	0		31-Dec-21	
Terrorial 5.5 Cores & APM Interfacy - Substantial Completion	0		11-040-21	
Yenneral 7 Vertical Crisulation Ingrovements - Substantial Completion	- 0	1	II-Dec-21	i
Stellar According (1979 Target filescines On-Time Requires (Requires (Regulates)			Sant	

Project EAC Cost

The Project EAC Cost pie chart will become active once the budget transfer is activated.

Construction Cost

The Construction Cost pie chart will become active once the budget transfer is activated.

Construction Duration

The Construction Duration pie chart will become active once full NTP is issued.

Contingency

The Contingency pie chart will become active once the budget transfer is activated.

TERMINAL ELEMENT PROJECTS IN DELIVERY BUDGET OVERVIEW AS OF: 2/28/2018



		(dollars in the	nousands)				
Status	Description	Baseline Budget	Current Budget	Committed to Date	Incurred to Date	Estimate at Completion (EAC)	Variance (Current Budget- EAC)
	Capital Budget 1						
	Bradley West Program						
Close-out	Bradley West Core Renovation/East Ramp and Concourse Demo Project	273,170	374,790	375,718	375,718	375,736	(946)
Close-out	Bradley West Traffic Mitigations -World Way South/Center Way	735	2,166	2,069	2,069	2,069	98
Closed	Bradley West Gates	906,474	869,332	869,332	869,332	869,332	0
Closed	Bradley West Core Improvements	808,364	818,004	818,004	818,004	818,004	0
Closed	Art In Public Places	5,360	5,360	5,360	5,360	5,360	0
Closed	New Face of CTA - Phase 1	43,270	50,783	50,783	50,783	50,783	0
Closed	Construction Traffic Mitigations	3,542	2,061	2,061	2,061	2,061	0
	Subtotal: Bradley West Program	2,040,915	2,122,496	2,123,327	2,123,327	2,123,345	(848)
	Elevator & Escalator Program						
Close-out	Elevators and Escalators Replacement	270,000	226,026	224,658	221,929	224,029	1,997
	Subtotal: Elevator & Escalator Program	270,000	226,026	224,658	221,929	224,029	1,997
-	Subtotal: Capital Budget 1	2,310,915	2,348,522	2,347,985	2,345,256	2,347,374	1,149

Notes: 1. The Baseline Budget and Current Budget will change as scope is approved by the Board of Airport Commissioners and moves from Development to Delivery.

^{2.} This report is for project management purposes only. Amounts shown above as "Incurred to Date" for projects may reflect aggregate amounts for multiple project components tracked in LAWA's financial system. These amounts may differ from those reflected in LAWA's accounting systems, due to the timing of expense recognition or other accounting practices, and should not be relied upon for investment purposes.

TERMINAL ELEMENT PROJECTS IN DELIVERY BUDGET OVERVIEW AS OF: 2/28/2018



		(dollars in the	housands)				
Status	Description	Baseline Budget	Current Budget	Committed to Date	Incurred to Date	Estimate at Completion (EAC)	Variance (Current Budget EAC)
	Capital Budget 2						
	Terminal-wide Improvements						
Closed	ADA Accessibility Improvements – Phase 1	2,000	4,212	4,212	4,212	4,212	0
Closed	Concessions Enabling Project	3,445	1,548	1,548	1,548	1,548	0
Close-out	Passenger Boarding Bridge Relocation	21,667	24,921	21,164	21,071	23,147	1,774
Close-out	Terminal MPOE and IT Room Expansion	25,943	28,803	26,072	25,365	26,591	2,212
Closed	Fire Life Safety System Upgrades T1 & T2	5,300	3,210	3,210	3,210	3,210	0
	Subtotal: Terminal-wide Improvements	58,355	62,694	56,206	55,406	58,708	3,986
	Terminal 2						
Close-out	Terminal 2 Improvements • Electric meter reading • Electrical Systems / AHU Replacement • Ticket / Bag Claim / FIS renovation • IT Infrastructure / Paging • SSCP Improvements	204,914	194,914	176,338	158,971	182,098	12,816
	Subtotal: Terminal 2	204,914	194,914	176,338	158,971	182,098	12,816
	Terminal 3						
Close-out	Terminal 3 Improvements • FLSS/ADA/Nursing Room/Other	6,130	3,630	2,724	2,713	3,374	256
Closed	Terminal 3 Backfill Project	5,846	6,569	6,569	6,569	6,569	0
	Subtotal: Terminal 3	11,976	10,199	9,293	9,282	9,943	256
	Terminal 4						
Close-out	Terminal 4 Connector Building	114,318	114,496	113,080	112,458	113,388	1,109
	Subtotal: Terminal 4	114,318	114,496	113,080	112,458	113,388	1,109

Notes: 1. The Baseline Budget and Current Budget will change as scope is approved by the Board of Airport Commissioners and moves from Development to Delivery.

2. This report is for project management purposes only. Amounts shown above as "Incurred to Date" for projects may reflect aggregate amounts for multiple project components tracked in LAWA's financial system. These amounts may differ from those reflected in LAWA's accounting systems, due to the timing of expense recognition or other accounting practices, and should not be relied upon for investment purposes.

TERMINAL ELEMENT PROJECTS IN DELIVERY BUDGET OVERVIEW AS OF: 2/28/2018



		(dollars in th	nousands)						
Status	Description	Baseline Budget	Current Budget	Committed to Date	Incurred to Date	Estimate at Completion (EAC)	Variance (Current Budget- EAC)		
	Tom Bradley International Terminal								
Closed	TBIT EDS OS1 and OS2	3,187	2,904	2,904	2,904	2,904	0		
	Subtotal: Tom Bradley International Terminal	3,187	2,904	2,904	2,904	2,904	0		
	Terminal 6								
Close-out	Terminal 6 Improvements • Terminal 6 Electrical Upgrades Project	32,627	29,627	27,984	24,555	29,406	221		
	Subtotal: Terminal 6	32,627	29,627	27,984	24,555	29,406	221		
	Terminal 7 /8								
Closed	Terminal 7 Restroom Enhancements	6,159	599	599	599	599	0		
	Subtotal: Terminal 7 /8	6,159	599	599	599	599	0		
	Subtotal: Capital Budget 2	431,536	415,433	386,404	364,175	397,046	18,388		
	Capital Budget 3								
Close-out	Elevators and Escalators Replacement	0	18,574	18,188	18,031	18,495	79		
Close-out	Bradley West Core Renovation/East Ramp and Concourse Demo Project	0	8,665	8,665	8,665	8,665	0		
Active	TBIT Miscellaneous Buildout - Phase 1	3,982	3,982	2,435	255	3,468	514		
	Terminal-wide Improvements								
Close-out	Nursing Rooms & Pet Relief Areas	1,620	1,620	1,679	1,679	1,679	(59)		
Close-out	Terminal Fire Life Safety (FLS) System Improvements	15,133	15,133	12,244	10,613	14,260	873		
Close-out	CTX UPS Power Reliability for Sensitive Equipment	987	987	800	632	898	89		
Close-out	Theme Building Tenant Enabling Project	5,000	5,000	4,103	3,655	4,541	459		
Active	Terminal Cores & APM Interface	456,000	456,000	2,812	1,883	405,520	50,480		
	Subtotal: Terminal-wide Improvements	478,740	478,740	21,638	18,462	426,898	51,842		
	Subtotal: Capital Budget 3	482,722	509,961	50,926	45,413	457,526	52,435		
	Terminal Element: Total	3,225,173	3,273,916	2,785,315	2,754,844	3,201,946	71,972		

Notes: 1. The Baseline Budget and Current Budget will change as scope is approved by the Board of Airport Commissioners and moves from Development to Delivery.

2. This report is for project management purposes only. Amounts shown above as "Incurred to Date" for projects may reflect aggregate amounts for multiple project components tracked in LAWA's financial system. These amounts may differ from those reflected in LAWA's accounting systems, due to the timing of expense recognition or other accounting practices, and should not be relied upon for investment purposes.

TERMINAL ELEMENT PROJECTS IN DELIVERY BUDGET OVERVIEW AS OF: 2/28/2018



	(dollars in thousands)									
Status	Description	Estimate	Current Committed to Budget Date		Incurred to Date	Estimate at Completion (EAC)	Variance (Current Budget-EAC)			
	Projects in Development									
	Airport Police Station & Facilities Program	Procurement In Progress	TBD	1,835	1,351	TBD	TBD			
	Terminal Element: Projects in Development	0	TBD	1,835	1,351	TBD	TBD			

Notes: 1. The Estimate Column provides an overall order-of-magnitude forecast of the total project cost. It is for planning purposes only and will vary as the scope is refined and the design is progressed.

A project will move into the Element and a budget will be established when the Board of Airport Commissioners (BOAC) approves the scope.

A project will move into the Element and a budget will be established when the Board of Airport Commissioners (BOAC) approves the scope.

2. This report is for project management purposes only. Amounts shown above as "Incurred to Date" for projects may reflect aggregate amounts for multiple project components tracked in LAWA's financial system. These amounts may differ from those reflected in LAWA's accounting systems, due to the timing of expense recognition or other accounting practices, and should not be relied upon for investment purposes.



Projec	ct Contract	Change Order No	< \$150K	\$150K - \$1Mil	> \$1Mil	Description						
TERMINAL	ELEMENT	Order No	1410011	4.001. 4.1111	- 	2000.19.1011						
DA-4779	-6ELE - TERMINAL 6 I	FLECTRICAL I	UPGRADES									
2/9/2018	DA-4779	0023	\$686			6ELE - USR 17001 Cancellation Due to DWP						
DA-4779	DA-4779-ITMP - TERMINAL MPOE AND IT ROOM EXPANSION											
2/7/2018	DA-4779	0056			(\$1,051,260)	ITMP - Final Financial Return						
DA-4779	-T2SF - TERMINAL 2 F	RENOVATION										
2/7/2018	DA-4779	0135	\$10,368			T2SY - Doors 2519/2520 Security Doors/Frames/Hardware Clarification - Part 1						
2/9/2018	DA-4779	0137	\$37,480			T2SY - LAWA Design Intent for Sitelink, UPS, FCU						
2/9/2018	DA-4779	0138	\$35,612			T2SY - Doors 2519/2520 Security Doors, Frame, Hardware Clarification - Part 2R1						
2/9/2018	DA-4779	0139	\$17,722			T2SY - Fan Coil 1060M Unit Replacement and Relocation - Part 2						
2/9/2018	DA-4779	0140	\$6,685			T2SY - Fan Coil 1060M Unit Replacement and Relocation - Part 3						
2/9/2018	DA-4779	0141	\$14,199			T2SY - Relocation of Distribution Panel Under Stairs						
2/9/2018	DA-4779	0142	\$306			T2SY - Door and Hardware Clarifications - Part 1						
2/15/2018	DA-4779	0143	\$11,986			T2SY - Electrical Room 1060 Fire Alarm Device Relocation						
2/21/2018	DA-4779	0144	(\$266)			T2SY - Electrical Room 1585 4 HR Rated Wall (Rosine Credit)						
DA-4779	-TWIP - TERMINAL WI	IDE IMPROVEI	MENTS		-							
2/9/2018	DA-4779/C10.01	0005	\$12,684			TFLS - TBIT South Stair Cameras						
2/16/2018	DA-4779/C10.01	0006	\$66,580			TFLS - Terminal 6 FDG Connection Loop for Multiple Zones						
2/15/2018	DA-4779/C10.01	0007	\$32,213			TFLS - TBIT South Stair - New Security Fence						
2/9/2018	DA-4779/C10.02	0004	(\$128,351)			TREP - Final Financial Return						

MSC ELEMENT PROJECTS IN DELIVERY Midfield Satellite Concourse (North Gates)



Project Description

The MSC will function primarily as an international departure and arrival concourse. The MSC will have a flexible flight line allowing it to accommodate both wide and narrow body aircraft. Part A, the North Concourse, includes 9 wide body gates. Part B, the North Extension, includes 2 wide body gates and Part C, the South Concourse, includes 8 wide body gates. The scope of the MSC project includes the construction of Part A, Part B, and 1 gate of Part C for a total of 12 gates. A Passenger Tunnel and Gateway Building will connect the MSC to the TBIT. A separate Baggage/Utility Tunnel will also be constructed between the MSC and TBIT. New aprons will be constructed on both sides of the MSC and Taxilane C12 will be constructed west of the MSC.



Recent Project Achievements

Through February 2018, the contractor installed the first escalator within the North Gates structure. On the Bradley West side, the contractor completed the mass excavation for the Gateway facility.

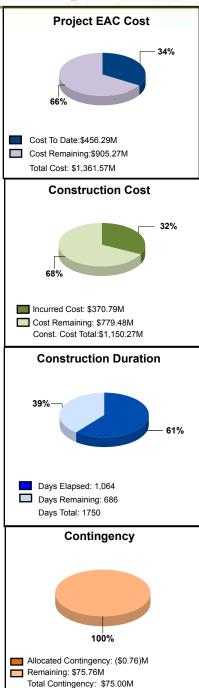
Budget Status

The project is trending on budget. The project team is reviewing and qualifying design changes to the LADWP Substation. In addition, the team is working to quantify the hazardous material remediation work anticipated on the east side of the Passenger Tunnel.

Schedule Status

The project is 51 calendar days delayed, primarily due to the late Taxiway T turnover date. The project team and contractor are reviewing approaches to recover portions of that delay and to mitigate any additional delay.

s of February 28	Status	Construction Start	Construction Finish	Variance to BL Finish
Midfield Satellite Concourse - North Gates (Construction)	100	1		
MSC North Gates - NTP Phase 1	Started	3-Apr-15		
MSC North Gates - Substantial Completion			5-Mar-20 10-Sep-20	.51
MSC North Gates - Final Acceptance	•			31
Stabus Overstag (VCP) Target filtrestone Over-Trave Requires tiffspatten				



MSC ELEMENT PROJECTS IN DELIVERY MSC/BW Baggage Optimization Project

Los Angeles World Airports

Project Description

The Baggage Optimization Project (BOP) is aimed at providing a simple comprehensive baggage solution for both the MSC and TBIT, with additional makeup capacity, enhanced operations and redundancy, and an integrated distribution system. This project constructs the infrastructure elements for BOP; the baggage handling system will be designed and installed under a tenant lease agreement.



Recent Project Achievements


During February 2018, all foundation work was completed and basement wall work and slab on grade work continued at the North BHS Structure site. All soil was excavated and lagging completed at Area 1 of the Far East Tunnel. The enabling work started for the reroute of two 34.5KV LADWP duct banks under the future Far East Tunnel.

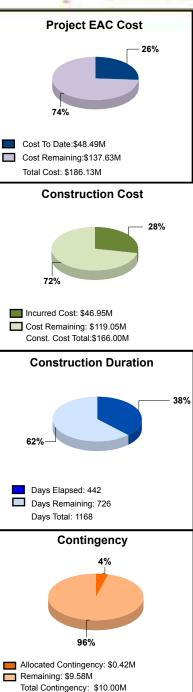
Budget Status

The project is trending on budget.

Schedule Status

The project is 30 calendar days delayed, primarily due to impacts of unforeseen conditions within the cross-over tunnel. The project team and contractor are reviewing approaches to recover portions of that delay and to mitigate any additional delay.





MSC ELEMENT PROJECTS IN DELIVERY BUDGET OVERVIEW AS OF: 2/28/2018



	(dollars in thousands)									
Status	Description	Description Baseline Budget Current Budget Committed to Date Inc		Incurred to Date	Estimate at Completion (EAC)	Variance (Current Budget-EAC)				
	Capital Budget 3									
Close-out	MSC Enabling Project	74,990	70,982	59,127	59,127	59,127	11,855			
Active	MSC North Gates	1,248,650	1,427,727	1,248,825	456,294	1,361,566	66,161			
Active	MSC/BW Baggage Optimization Project	195,088	195,088	168,653	48,495	186,126	8,962			
	Subtotal: Capital Budget 3	1,518,728	1,693,797	1,476,605	563,916	1,606,819	86,978			
	MSC Element: Total	1,518,728	1,693,797	1,476,605	563,916	1,606,819	86,978			

Notes: 1. The Estimate Column provides an overall order-of-magnitude forecast of the total project cost. It is for planning purposes only and will vary as the scope is refined and the design is progressed.

A project will move into the Element and a budget will be established when the Board of Airport Commissioners (BOAC) approves the scope.

^{2.} This report is for project management purposes only. Amounts shown above as "Incurred to Date" for projects may reflect aggregate amounts for multiple project components tracked in LAWA's financial system. These amounts may differ from those reflected in LAWA's accounting systems, due to the timing of expense recognition or other accounting practices, and should not be relied upon for investment purposes.



Projec	ct Contract	Change Order No	< \$150K	\$150K - \$1Mil	> \$1Mil	Description
MSC ELEM	IENT					
DA-4971	- MIDFIELD SATELLI	TE CONCOUR	SE NORTH (MSC)			
2/2/2018	DA-4971	0048	\$15,945			Qantas Pt. 4 Demo of Existing DW Line
2/7/2018	DA-4971	0049	\$8,885			RSMS & VDGS Server Location
2/13/2018	DA-4971	0050	\$4,033			BOP NBHS - Unforeseen Underground Concrete
2/13/2018	DA-4971	0051	\$25,030			BOP NBHS - Unforeseen Duct Bank While Pile Drilling
2/2/2018	DA-4971	0052	\$6,410			Qantas Project - Unforeseen 30" Fire Water Line MSC Excavation





Terminal Commercial Management (TCM)

The Terminal Commercial Management (TCM) agreements provide for the development, leasing and management of convenience retail, specialty retail, food and beverage and certain other passenger services in Terminals 1, 2, 3, 6, TBIT and the Theme Building. In accordance with the TCM agreements, the development and investment in non-premises improvements in the terminal facilities and Theme Building are capital assets to be acquired by LAWA subject to Board approval of each DIP.

The Terminal 1 Concessions project is ongoing through the third quarter of 2018.



Terminal 1

Southwest Airlines is undergoing a major renovation program for Terminal 1. These renovations include: improvements to the passenger security screening checkpoint; the design and implementation of a new inline Checked Baggage Inspection System and baggage sorting system; upgraded holdrooms and associated building infrastructure; refurbished arrival/baggage claim area; replacement of the passenger boarding bridges; renovations to airline support office space; and the replacement of aircraft paving sections and associated fuel hydrant pit locations.

During February 2018, the contractor completed the apron work at Gate 14. In addition, the baggage handling system make-up unit #2 was commissioned. Substantial completion for this project has been impacted by four months due to apron pavement changes required to implement the Terminal 1.5 program. The overall project is anticipated to be complete in the fourth guarter of 2018.





Terminal 1.5 Program

This project provides a vertical core terminal between Terminal 1 and Terminal 2, also a facility to process passengers; including new ticketing areas, and passenger / baggage screening capabilities. Work includes a baggage claim facility, secure and non-secure connections between Terminals 1 and 2, along with a bus port to provide airside connection to other terminals and additional office space.

Through February 2018, the contractor successfully demolished the retaining wall between Terminals 1 and 2 and vibration monitors were installed above the sewer line to facilitate the shoring installation.



Delta 2017 Move Program

This program includes minimum improvements to T2, T3, T5, T6, and TBIT in order to relocate the airlines currently located in T2 and T3 to T5, T6 and TBIT; and relocate Delta from T5 and T6 to T2 and T3. Scope includes improvements to public spaces, bus gates, ticketing space, IT, support and office space, airline club, gating reconfigurations and new PBB at TBIT and relocation of airlines.

During February 2018, the Terminal 3 bag claim belt #5 was successfully completed and commissioned. The contractor continues addressing deviations and the testing and commissioning activities. The project schedule has been impacted by contractor productivity issues and the completion date is revised to the second guarter of 2018.





T2/3 Modernization Program (by Delta)

This program includes upgrading the T2 concourse, including construction of additional floor area and reconfiguring existing passenger gate positions; the demolition and reconstruction of the T3 concourse building to provide additional concourse area, including a new operation control center; the demolition of the southern appendages of the T3 satellite; extensive renovation of the T3 satellite; the demolition and reconstruction of the ticketing buildings at T2 and T3, including new facilities for passenger and baggage screening, ticketing, and baggage claim; and, a secure connector between T2 and T3. The proposed project also includes apron improvements, specifically the resurfacing, restriping, and relocation of fuel pits.

The coordination efforts between Delta Airlines and the Planning & Development Group are underway and the implementation schedule is being developed.



Terminal 7 and 8

United Airlines is preparing a major renovation program for Terminal 7 and 8. These renovations include: improvements to the passenger SSCP; the design and implementation of a new inline CBIS and baggage sorting system for Terminals 7 and 8; upgraded holdrooms and associated building infrastructure; refurbished arrival/baggage claim area; replacement of the passenger boarding bridges; renovations to airline support office space; and constructing a new premium lounge and support office space.

During February 2018, holdrooms at Gate 86 and 86B were opened and became operational. Two gates in Terminal 8 are closed for renovation. The overall redevelopment program is anticipated to be complete in the second quarter of 2018, though this may be impacted by additional scope being discussed for this project.





Proposition O - Argo Drain Sub-basin Facility

This project will assist the City in complying with the Santa Monica Bay Beaches Wet Weather Bacteria Total Maximum Daily Load regulations, and LAWA's compliance with Industrial General Permit, MS4 Permit and Low Impact Development requirements. Stormwater flows will be diverted and captured from two existing stormdrain systems. The diverted runoff will be treated through the implementation of different elements including a clarifier and Underground Infiltration Gallery. The treated flows will eventually infiltrate into the soil.

This project is managed by the Los Angeles Bureau of Engineering and is in the contract procurement phase. The funding increase is awaiting approval from City Council scheduled for March 27, 2018 and NTP is anticipated to follow that.

TENANT IMPROVEMENT PROJECTS IN DELIVERY BUDGET OVERVIEW AS OF: 2/28/2018



	(d	ollars in thous	ands)				
Status	Description	Estimate	Current Budget	Committed to Date	Incurred to Date	Estimate at Completion (EAC)	Variance (Current Budget-EAC)
	Tenant Improvement			•			
	Terminal 1 (Southwest)	517,814	TBD	517,814	299,686	TBD	TBD
	Terminal 1.5 Program	491,956	TBD	491,956	1,139	TBD	TBD
	Delta 2017 Move Program	308,795	TBD	308,795	3,795	TBD	TBD
	Terminal 2 and Terminal 3 Modernization Program (by Delta)	TBD	TBD	TBD	TBD	TBD	TBD
	Terminal 7 and 8	537,935	TBD	537,935	369,188	TBD	TBD
	Proposition O - Argo Drain Sub-basin Facility	TBD	TBD	TBD	TBD	TBD	TBD
			•				•
	Terminal Element: Projects in Development	1,856,500	TBD	1,856,500	673,808	TBD	TBD

Notes: 1. The Estimate Column provides an overall order-of-magnitude forecast of the total project cost. It is for planning purposes only and will vary as the scope is refined and the design is progressed.

A project will move into the Element and a budget will be established when the Board of Airport Commissioners (BOAC) approves the scope.

2. This report is for project management purposes only. Amounts shown above as "Incurred to Date" for projects may reflect aggregate amounts for multiple project components tracked in LAWA's financial system. These amounts may differ from those reflected in LAWA's accounting systems, due to the timing of expense recognition or other accounting practices, and should not be relied upon for investment purposes.



User's Guide - Budget Reports

The information provided herein is designed to furnish users of the Planning and Development Group (PDG) Budget Reports with greater knowledge and a better understanding of the composition of the various components of the budget report.

Baseline Budget – For projects in Capital Budget 1, it is the estimated cost of the project as it was reported in the November 2009 report with the exception of the Crossfield Taxiway project, which is from the February 2009 Operating Statement (OS) budget report, and Taxilane T Phase 2, which is based on the Board award value. For projects in Capital Budget 2 and 3, it is determined when the contract is awarded by the Board.

Current Budget - Is the estimated cost of the project as it was planned plus or minus any processed revisions.

Committed to Date - Is the total contractual obligation to date for the project, e.g. awarded design contracts, awarded construction contracts, authorized task orders, etc.

Incurred to Date - Is the total of invoices received to date for the project.

Estimate at Completion (EAC) - Is the latest estimate of the total cost of the project.

Variance - Is the difference between Current Budget minus Estimate at Completion (EAC).



	(dollars in thou	ısands)			
Description	Baseline Budget	Current Budget	Committed to Date	Incurred to Date	Estimate at Completion (EAC)	Variance (Current Budget- EAC)
Capital Budget 1						
Airside Element	533,524	444,077	441,080	431,585	443,671	406
Terminal Element:						
Bradley West Program	2,040,915	2,122,496	2,123,327	2,123,327	2,123,345	(849)
Elevator & Escalator Program	270,000	226,026	224,658	221,929	224,029	1,997
Utilities & Landside Element:						
Central Utility Plant Program	423,835	393,633	393,633	393,633	393,633	0
Infrastructure Program	8,175	13,723	13,723	13,723	13,723	0
Residential/Soundproofing Element	180,000	153,377	153,377	153,377	153,377	0
CB1-Unallocated Contingency	N/A	79,510	N/A	N/A	0	79,510
Subtotal: Capital Budget 1		3,432,842	3,349,798	3,337,574	3,351,778	81,064
Capital Budget 2						
Airside Element	51,421	41,641	41,641	41,641	41,641	0
Terminal Element	431,536	415,433	386,404	364,175	397,046	18,387
Utilities & Landside Element	101,642	121,207	118,084	118,081	118,086	3,121
Residential/Soundproofing Element	1,317	1,124	1,124	1,124	1,124	0
CB2-Unallocated Contingency	N/A	53,719	N/A	N/A	0	53,719
Subtotal: Capital Budget 2		633,124	547,253	525,021	557,897	75,227
Capital Budget 3	_					
Airside Element	460,952	454,451	392,186	319,089	414,484	39,967
Terminal Element	482,722	509,961	50,926	45,413	457,526	52,435
Utilities & Landside Element	138,333	136,961	116,098	73,370	122,592	14,369
Midfield Satellite Concourse Element	1,518,728	1,693,797	1,476,605	563,916	1,606,819	86,978
CB3-Unallocated Contingency	N/A	17,301	N/A	N/A	0	17,301
Subtotal: Capital Budget 3		2,812,471	2,035,815	1,001,788	2,601,421	211,050
Projects in Development	N/A	N/A	12,442	6,204	N/A	N/A
Report Total		6,878,438	5,945,308	4,870,587	6,511,096	N/A

Notes: 1. The Estimate Column provides an overall order-of-magnitude forecast of the total project cost. It is for planning purposes only and will vary as the scope is refined and the design is progressed.

A project will move into the Element and a budget will be established when the Board of Airport Commissioners (BOAC) approves the scope.

^{2.} This report is for project management purposes only. Amounts shown above as "Incurred to Date" for projects may reflect aggregate amounts for multiple project components tracked in LAWA's financial system. These amounts may differ from those reflected in LAWA's accounting systems, due to the timing of expense recognition or other accounting practices, and should not be relied upon for investment purposes.

SBE / LBE / DBE / MWBE REPORT AS OF: 2/28/2018



		Pledged Level of Participation	Achieved Participation to Date					
	Contract No.		SBE	DBE	M/WBE	LBE	LSBE	Remarks
SBE PROCURED CONTRACTS								
*AMEC Foster Wheeler Environment & Infrastructure, Inc.	DA-5253	25.00%	N/A	N/A	N/A	N/A	N/A	
AVB Management Partners Joint Venture	DA-4834	20.00%	36.08%	N/A	N/A	N/A	N/A	
Berg & Associates Inc.	DA-5130	100.00%	100.00%	N/A	N/A	N/A	N/A	
Burns & McDonnell	DA-5005	18.50%	18.69%	N/A	N/A	N/A	N/A	
CalTrop Corporation	DA-5099	15.00%	16.38%	N/A	N/A	N/A	N/A	
CMTS, LLC	DA-5131	100.00%	100.00%	N/A	N/A	N/A	N/A	
Construction Management Solutions (Quest Project Controls)	DA-5127	100.00%	100.00%	N/A	N/A	N/A	N/A	
DWL Architects + Planners, Inc.	DA-5203	45.00%	0.00%	N/A	N/A	N/A	N/A	See Note 1
E.K. Associates	DA-5208	100.00%	100.00%	N/A	N/A	N/A	N/A	
Hill/APSI Joint Venture	DA-5129	49.00%	49.00%	N/A	N/A	N/A	N/A	
HKS Architects, Inc.	DA-5205	20.00%	65.00%	N/A	N/A	N/A	N/A	
Integrated Project Control Team (IPCT) Joint Venture	DA-5128	100.00%	100.00%	N/A	N/A	N/A	N/A	
Jacobs Project Management	DA-5133	30.00%	39.00%	N/A	N/A	N/A	N/A	
Jacobsen/Daniels Associates, LLC	DA-5134	100.00%	100.00%	N/A	N/A	N/A	N/A	
Kleinfelder Inc.	DA-5254	27.00%	N/A	N/A	N/A	N/A	N/A	
Lea + Elliott, Inc.	DA-5132	20.00%	53.64%	N/A	N/A	N/A	N/A	
Leigh Fisher	DA-4982	20.00%	35.31%	N/A	N/A	N/A	N/A	
M. Arthur Gensler & Associat	DA-5006	25.00%	40.50%	N/A	N/A	N/A	N/A	
*M. Arthur Gensler & Associates	DA-5204	20.00%	N/A	N/A	N/A	N/A	N/A	
Myers & Sons-Griffith, A Joint Venture	DA-5182	19.63%	7.83%	N/A	N/A	N/A	N/A	See Note 1
Parsons Transportation Group	DA-5135	42.00%	21.02%	N/A	N/A	N/A	N/A	See Note 2
Paslay Management Group	DA-4976	15.00%	23.00%	N/A	N/A	N/A	N/A	
Paul Murdoch Architects	DA-5202	100.00%	100.00%	N/A	N/A	N/A	N/A	
Ricondo & Associates, Inc.	DA-5007	22.00%	23.59%	N/A	N/A	N/A	N/A	
Rivers & Christian	DA-5201	100.00%	100.00%	N/A	N/A	N/A	N/A	
RS&H California, Inc.	DA-4981	20.00%	21.15%	N/A	N/A	N/A	N/A	
Simpson & Simpson Management Consulting, Inc.	DA-5136	30.00%	49.96%	N/A	N/A	N/A	N/A	
*Smith-Emery Company	DA-5255	15.00%	N/A	N/A	N/A	N/A	N/A	

Notes:

- * New Contract or data may not have been submitted yet.
- 1. Early stages of project; Business Enterprise achievement expected to increase over contract term.
- 2. PDG actively monitoring progress.

SBE / LBE / DBE / MWBE REPORT AS OF: 2/28/2018



		Dladgad	Achieved Participation to Date					
	Contract No.	Pledged Level of Participation	SBE	DBE	M/WBE	LBE	LSBE	Remarks
Steve Bubalo Construction Co.	DA-5215	15.00%	100.00%	N/A	N/A	N/A	N/A	
Sully-Miller	DA-5074	15.30%	24.00%	N/A	N/A	N/A	N/A	
T.Y. Lin International	DA-5050	23.75%	18.62%	N/A	N/A	N/A	N/A	See Note 3
Turner/PCL Joint Venture	DA-4971	15.00%	19.04%	N/A	N/A	N/A	N/A	
Vanir I ASL	DA-5137	23.00%	70.00%	N/A	N/A	N/A	N/A	
DBE PROCURED CONTRACTS								
Granite Construction Company	DA-5227	6.32%	N/A	13.43%	N/A	N/A	N/A	
Griffith Company	DA-5206	5.20%	N/A	7.09%	N/A	N/A	N/A	See Note 1
Griffith-Coffman JV	DA-5051	10.58%	N/A	11.45%	N/A	N/A	N/A	
HNTB Corporation	DA-5162	16.00%	N/A	30.60%	N/A	N/A	N/A	
RS&H California, Inc.	DA-5173	16.00%	N/A	26.75%	N/A	N/A	N/A	
Taft Electric Company	DA-5121	15.00%	N/A	24.50%	N/A	N/A	N/A	
LBE PROCURED CONTRACTS								
*AMEC Foster Wheeler Environment & Infrastructure, Inc.	DA-5253	15.00%	N/A	N/A	N/A	N/A	N/A	
E.K. Associates	DA-5208	100.00%	N/A	N/A	N/A	100.00%	N/A	
*Kleinfelder Inc.	DA-5254	10.00%	N/A	N/A	N/A	N/A	N/A	
Myers & Sons-Griffith, A Joint Venture	DA-5182	12.50%	N/A	N/A	N/A	0.13%	N/A	See Note 1
*Smith-Emery Company	DA-5255	7.00%	N/A	N/A	N/A	N/A	N/A	
Steve Bubalo Construction Co.	DA-5215	5.00%	N/A	N/A	N/A	100.00%	N/A	
LSBE PROCURED CONTRACTS								
*AMEC Foster Wheeler Environment & Infrastructure, Inc.	DA-5253	15.00%	N/A	N/A	N/A	N/A	N/A	
*Kleinfelder Inc.	DA-5254	7.00%	N/A	N/A	N/A	N/A	N/A	
Myers & Sons-Griffith, A Joint Venture	DA-5182	7.49%	N/A	N/A	N/A	N/A	1.35%	See Note 1
*Smith-Emery Company	DA-5255	4.00%	N/A	N/A	N/A	N/A	N/A	
Steve Bubalo Construction Co.	DA-5215	3.00%	N/A	N/A	N/A	N/A	100.00%	
M/WBE PROCURED CONTRACTS								
Skidmore Owings & Merrill	DA-4822	23.00%	N/A	N/A	18.10%	N/A	N/A	See Note 4
Turner Construction Company	DA-4779A	15.00%	N/A	N/A	15.85%	N/A	N/A	
URS Corporation, Inc.	DA-4763B	20.00%	N/A	N/A	14.00%	N/A	N/A	See Note 2

Notes:

- * New Contract or data may not have been submitted yet.
- 1. Early stages of project; Business Enterprise achievement expected to increase over contract term.
- 2. PDG actively monitoring progress.
- 3. LAWA Procurement Services Division formally notified firm of Business Enterprise under achievement.
- 4. Firm working with PDG to actively fulfill Business Enterprise pledge; anticipated increase before end of contract term.