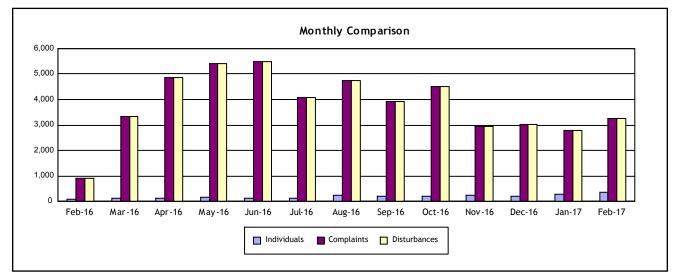
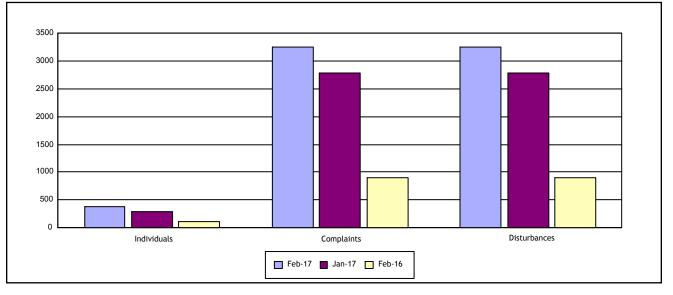


Individuals Submitting Noise Complaints	381
Noise Complaints Received	3,247
Noise Disturbances Reported	3,247

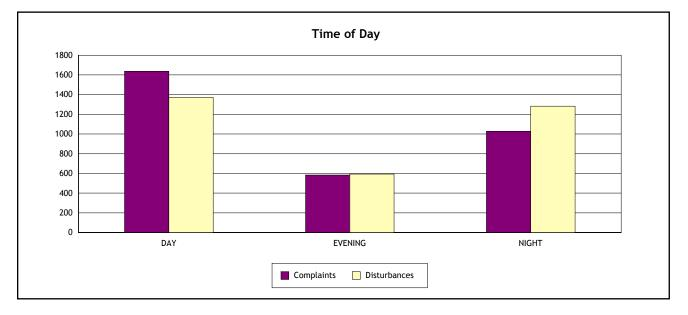


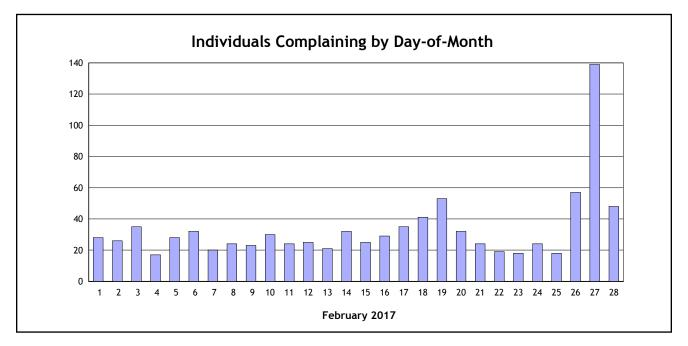
	February 2017	January 2017	% Change	February 2016	% Change
Individuals	381	298	28%	103	270%
Complaints	3,247	2,787	17%	904	259%
Disturbances	3,247	2,787	17%	904	259%





	Day (7:00 am - 7:00 pm)	Evening (7:00 pm - 10:00 pm)	Night (10:00 pm - 7:00 am)
Complaints	1,636	583	1,028
Disturbances	1,372	593	1,282





Aircraft Noise Community Response Report

Complaint Distribution by City and Complainant

Los Angeles International Airport

Period:February 2017

City	Individuals	Complaints	Percentage of Complaints**	
Arcadia	1	1	< 1%	
Bell	1	1	< 1%	
Bell Gardens	1	1	< 1%	
Calabasas	1	37	1%	
Cerritos	1	5	< 1%	
Chino Hills	1	1	< 1%	
Culver City	24	809	25%	
El Segundo	6	84	3%	
Gardena	2	2	< 1%	
Glendale	1	1	< 1%	
Hacienda Heights	1	1	< 1%	
Hawthorne	17	64	2%	
Hemet	1	2	< 1%	
Hermosa Beach	69	224	7%	
Huntington Beach	3	13	< 1%	
Inglewood	17	81	2%	
Irvine	3	3	< 1%	
La Habra	1	1	< 1%	
Lakewood	1	95	3%	
Lawndale	1	1	< 1%	
Long Beach	1	9	< 1%	
Los Angeles	36	261	8%	
Malibu	1	1	< 1%	
Manhattan Beach	38	63	2%	
Montebello	2	2	< 1%	
Monterey Park	29	680	21%	
North Hills	1	2	< 1%	
Pacific Palisades	4	9	< 1%	
Palos Verdes Estates	2	2	< 1%	
Playa Del Rey	3	5	< 1%	
Rancho Palos Verdes	4	73	2%	
Redondo Beach	80	172	5%	
Rosemead	2	2	< 1%	
Rowland Heights	1	15	< 1%	
Santa Ana	1	1	< 1%	
Santa Cruz	1	23	< 1%	
Santa Monica	6	445	14%	

LAX Los Angeles World Airports



Complaint Distribution by City and Complainant

Los Angeles International Airport

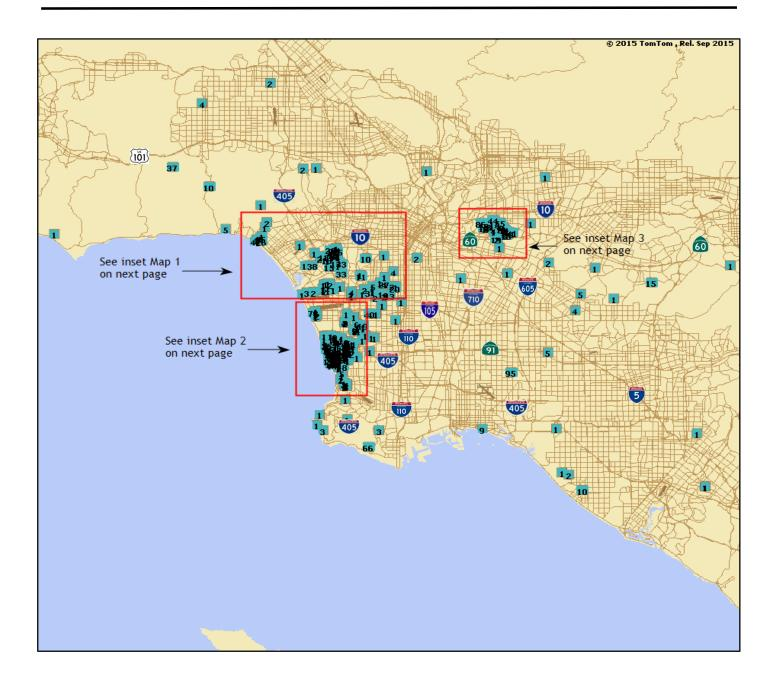
Period:February 2017

TOTAL	381	3247	0 10 20 30 40 50 60 70 80 90 100
Whittier	3	11	< 1%
Westminster	1	1	< 1%
Westchester	1	1	< 1%
West Hills	1	4	< 1%
Trabuco Canyon	1	15	< 1%
Torrance	6	10	< 1%
Topanga	1	10	< 1%
Sherman Oaks	2	3	< 1%



Aircraft Noise Community Response Report Complaint Distribution Map

Los Angeles International Airport Period: February 2017



*Box indicates the location of complainant and the number within the box indicates number of complaints submitted Note: Not included in map are complaints received from Hemet, Santa Cruz, and Trabuco Canyon, CA.

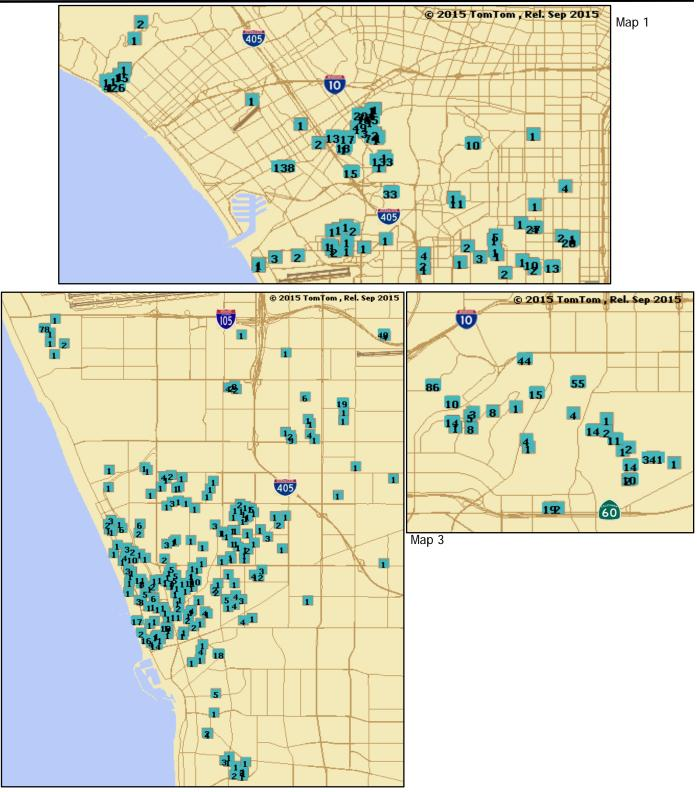


Aircraft Noise Community Response Report

Complaint Distribution Map

Los Angeles International Airport

Period: February 2017

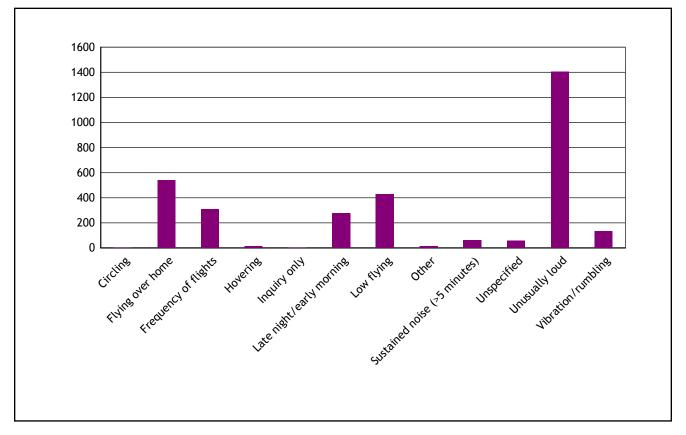


Map 2

*Box indicates the location of complainant and the number within the box indicates number of complaints submitted



Type of Disturbance*	Number of Complaints
Circling	4
Flying over home	539
Frequency of flights	311
Hovering	16
Inquiry only	1
Late night/early morning	277
Low flying	428
Other	13
Sustained noise (>5 minutes)	64
Unspecified	58
Unusually loud	1403
Vibration/rumbling	133
TOTAL	3,247



Note: * As reported by complainant.



Date	Time	Operator/ Flight No.	Aircraft Type	Runway	Operation Detail	Complaint Count
02/19/2017	0:32:15	CAL007	B77W	07R	East Departure during Over Ocean	15
02/19/2017	0:56:51	AAL193	B77W	07R	East Departure during Over Ocean	15
02/19/2017	0:33:28	QFA16	B744	07R	East Departure during Over Ocean	13
02/26/2017	23:09:45	VOZ2	B77W	07R	East Departure during West Ops	10
02/27/2017	0:10:57	QFA16	B744	07R	East Departure during West Ops	10
02/26/2017	23:26:49	CPA883	B77W	07R	East Departure during West Ops	8
02/19/2017	0:07:37	ANZ5	B77W	07R	East Departure during West Ops	7
02/26/2017	13:33:08	DAL185	B772	07R	East Departure during West Ops	7
02/27/2017	0:09:33	VOZ8	B77W	07R	East Departure during West Ops	7
02/27/2017	0:12:25	DAL41	B77L	07R	East Departure during West Ops	7
02/02/2017	0:20:13	QFA16	B744	07R	East Departure during Over Ocean	6
02/27/2017	0:59:01	AAL193	B77W	07R	East Departure during West Ops	6
02/05/2017	12:27:34	PAL113	B77W	07R	East Departure during West Ops	4
02/14/2017	2:36:11	NCA105	B748	06R	East Departure during West Ops	4
02/17/2017	0:32:17	QFA16	B744	07R	East Departure during Over Ocean	4
02/19/2017	3:56:04	CSN446	B77L	07R	East Departure during Over Ocean	4
02/26/2017	23:12:24	AAL73	B77W	07R	East Departure during West Ops	4
02/27/2017	5:38:19	CLX837	B748	07R	East Departure during West Ops	4
02/07/2017	1:00:36	QFA16	B744	07R	East Departure during West Ops	3
02/07/2017	2:00:23	NCA105	B748	07R	East Departure during West Ops	3
02/13/2017	23:53:07	CAL007	B77W	07R	East Departure during West Ops	3
02/15/2017	0:49:43	AAL193	B77W	07R	East Departure during West Ops	3
02/17/2017	0:30:26	EVA011	B77W	07R	East Departure during Over Ocean	3
02/17/2017	0:35:01	CAL007	B77W	07R	East Departure during Over Ocean	3



Aircraft Noise Community Response Report Operations Receiving Two or More Complaints Los Angeles International Airport

Period : February 2017

Date	Time	Operator/ Flight No.	Aircraft Type	Runway	Operation Detail	Complaint Count
02/25/2017	2:28:33	NCA101	B744	07R	East Departure during West Ops	3
02/05/2017	12:01:34	ASA550	B739	25L	Go-around Operation	2
02/06/2017	23:53:18	AAL73	B77W	07R	East Departure during West Ops	2
02/09/2017	7:37:19	SWA546	B737	24R	Go-around Operation	2
02/26/2017	23:27:28	DAL1354	B739	07R	East Departure during West Ops	2
02/26/2017	23:30:48	DAL1908	B752	07R	East Departure during West Ops	2

<u>Note</u>	
AAL	AMERICAN AIRLINES
ANZ	AIR NEW ZEALAND LIMITED
ASA	ALASKA AIRLINES
CAL	CHINA AIRLINES
CLX	CARGOLUX AIRLINES INT'L S.A.
СРА	CATHAY PACIFIC AIRWAYS LTD
CSN	CHINA SOUTHERN AIRLINES
DAL	DELTA AIRLINES
EVA	EVA AIRWAYS
NCA	NIPPON CARGO AIRLINES
PAL	PHILIPPINE AIRLINES
QFA	QANTAS AIRWAYS, LTD
SWA	SOUTHWEST AIRLINES
VOZ	VIRGIN AUSTRALIA

Г



Aircraft Noise Community Response Report Deviations from Over-Ocean Operations (Between Midnight and 0630 Hours) Los Angeles International Airport Period : February 2017

Date	Start Time	End Time	Duration (hours:mins:secs)	Flow	Reason
2/1/2017	00:00:00	06:29:59	06:29:59	West Flow	Runway Closure (25L)
2/2/2017	04:16:00	06:29:59	02:13:59	West Flow	SoCal TRACON Request
2/3/2017	06:12:00	06:29:59	00:17:59	West Flow	Unknown
2/4/2017	00:00:00	06:29:59	06:29:59	West Flow	Weather
2/5/2017	05:54:00	06:29:59	00:35:59	West Flow	Unknown
2/6/2017	00:00:00	00:05:59	00:05:59	West Flow	Over Ocean Operations Transition
2/6/2017	01:15:00	06:29:59	05:14:59	East Flow	Winds
2/7/2017	00:00:00	06:29:59	06:29:59	West Flow	Weather
2/8/2017	00:00:00	06:29:59	06:29:59	West Flow	Weather
2/9/2017	00:00:00	06:29:59	06:29:59	West Flow	Weather
2/10/2017	00:00:00	06:29:59	06:29:59	West Flow	Due To Runway 24L/6R ILS Out Of Service
2/11/2017	00:00:00	06:29:59	06:29:59	West Flow	Weather
2/12/2017	06:25:00	06:29:59	00:04:59	West Flow	West Operations Transition
2/13/2017	06:14:00	06:29:59	00:15:59	West Flow	West Operations Transition
2/14/2017	00:00:00	06:29:59	06:29:59	West Flow	Flight Check
2/15/2017	00:00:00	06:29:59	06:29:59	West Flow	Low Ceilings and Visibility
2/16/2017	00:00:00	06:29:59	06:29:59	West Flow	Low Ceilings
2/17/2017	03:01:00	06:29:59	03:28:59	East Flow	Winds
2/18/2017	00:00:00	06:29:59	06:29:59	East Flow	Winds
2/19/2017	00:00:00	00:19:59	00:19:59	West Flow	Unknown
2/19/2017	06:12:00	06:29:59	00:17:59	West Flow	Unknown
2/20/2017	00:00:00	06:14:59	06:14:59	West Flow	Low Ceilings
2/20/2017	06:15:00	06:29:59	00:14:59	East Flow	Winds
2/21/2017	00:00:00	01:11:59	01:11:59	West Flow	Traffic Volume



Aircraft Noise Community Response Report Deviations from Over-Ocean Operations (Between Midnight and 0630 Hours) Los Angeles International Airport Period : February 2017

Date	Start Time	End Time	Duration (hours:mins:secs)	Flow	Reason
2/21/2017	06:21:00	06:29:59	00:08:59	West Flow	West Operations Transition
2/22/2017	00:00:00	06:29:59	06:29:59	West Flow	IFR Conditions
2/23/2017	00:00:00	06:29:59	06:29:59	West Flow	Taxiway Restriction
2/24/2017	00:00:00	06:29:59	06:29:59	West Flow	Taxiway Restriction
2/25/2017	00:00:00	06:29:59	06:29:59	West Flow	Runway Closure (24R/6L)
2/26/2017	00:00:00	06:29:59	06:29:59	West Flow	Winds
2/27/2017	00:00:00	06:29:59	06:29:59	West Flow	Runway Closure (25L)
2/28/2017	00:00:00	06:29:59	06:29:59	West Flow	Runway Closure (25L)