

Period: August 2017

Individuals Submitting Noise Comments

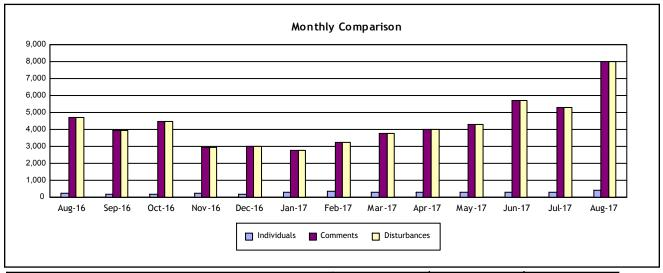
424

Noise Comments Received

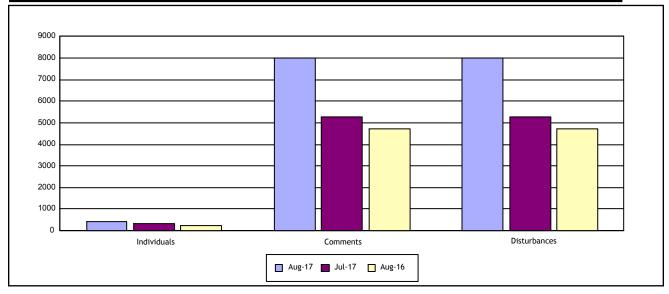
8,019

Noise Disturbances Reported

8,019



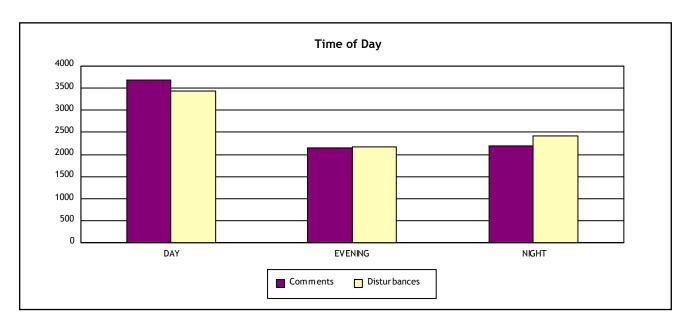
	August 2017	July 2017	% Change	August 2016	% Change
Individuals	424	313	35%	227	87%
Comments	8,019	5,287	52%	4,734	69%
Disturbances	8,019	5,287	52%	4,734	69%

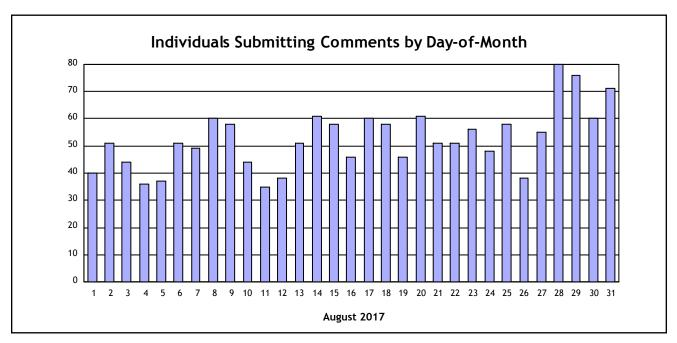




Period : August 2017

	Day	Evening	Night	
	(7:00 am - 7:00 pm)	(7:00 pm - 10:00 pm)	(10:00 pm - 7:00 am)	
Comments	3,683	2,151	2,185	
Disturbances	3,436	2,171	2,412	







Period:August 2017

City	Individuals	Comments	Percentage of Comments*	
Alhambra	1	2	< 1%	
Beverly Hills	1	1	< 1%	
Big Bear City	1	1	< 1%	
Big Bear Lake	1	2	< 1%	
Calabasas	1	1	< 1%	
Chino Hills	1	8	< 1%	
Culver City	31	587	7%	
El Segundo	12	22	< 1%	
lawthorne	27	94	1%	
Hermosa Beach	3	11	< 1%	
luntington Beach	2	5	< 1%	
nglewood	34	86	1%	
a Habra	2	9	< 1%	
aguna Niguel	1	3	< 1%	
os Angeles	141	4053	51%	
Malibu	15	144	2%	
Manhattan Beach	4	14	< 1%	
Marina Del Rey	2	2	< 1%	
Montebello	2	32	< 1%	
Monterey Park	41	1399	17%	
Noorpark	2	95	1%	
lewbury Park	4	4	< 1%	
Pacific Palisades	22	128	2%	
Palos Verdes Estates	1	2	< 1%	
Pinon Hills	1	1	< 1%	
Playa Del Rey	11	39	< 1%	
Rancho Palos Verdes	4	160	2%	
Redondo Beach	11	20	< 1%	
Rosemead	1	169	2%	
Santa Cruz	1	2	< 1%	
ianta Monica	15	718	9%	
Thousand Oaks	11	69	< 1%	
- opanga	11	125	2%	
Torrance	2	7	< 1%	
/entura	1	1	< 1%	
Westchester	1	1	< 1%	
Whittier	2	2	< 1%	
ΓΟΤΑL	424	8019	0 10 20 30 40 50 60	70 80 90 100

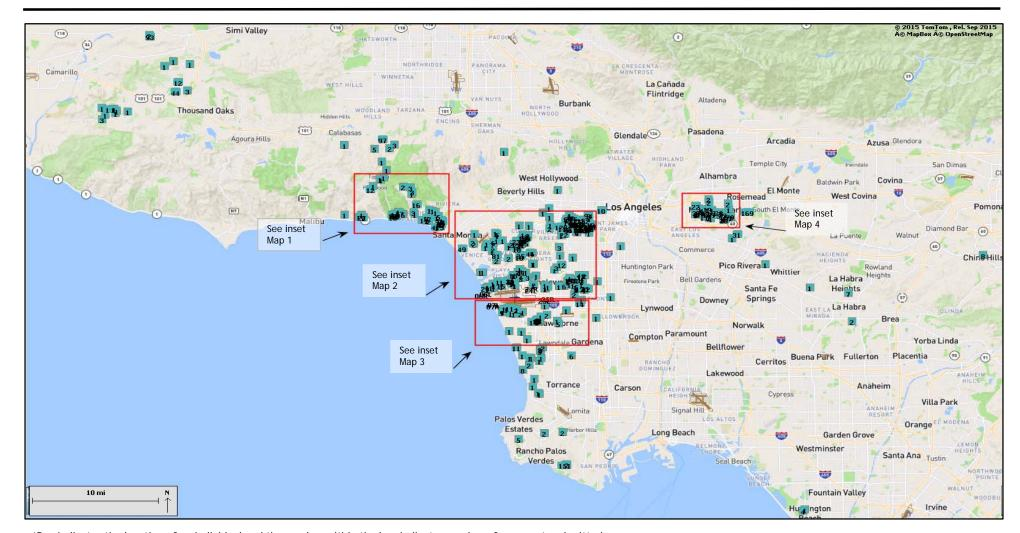
^{*} All percentages are rounded to the nearest whole number.



Comment Distribution Map

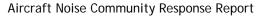
Los Angeles International Airport

Period: August 2017



*Box indicates the location of an individual and the number within the box indicates number of comments submitted

Note: Not included in the map are individuals submitting comments from Big Bear, Laguna Niguel, Pinon Hills, Santa Cruz, and Ventura, CA.

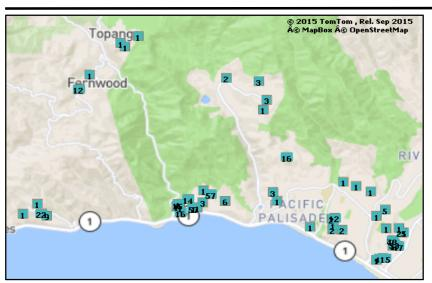




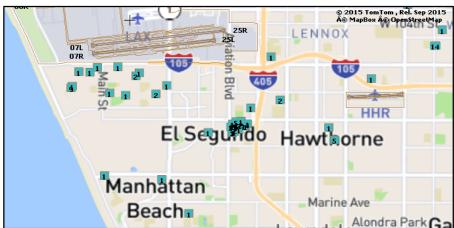
Comment Distribution Map

Los Angeles International Airport

Period: August 2017



Map 1



Map 3



Map 2



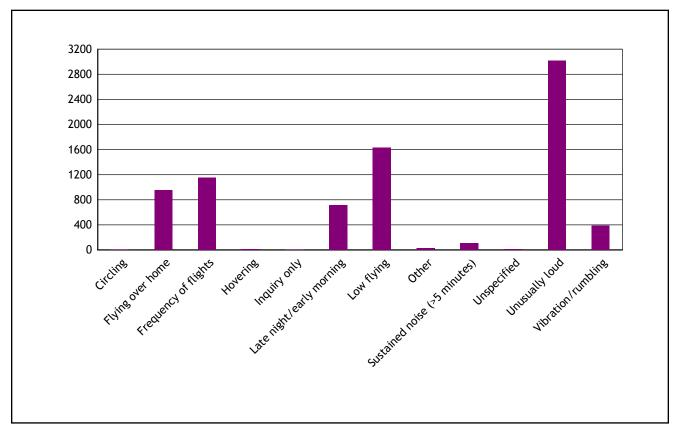
Map 4

*Box indicates the location of an individual and the number within the box indicates the number of comments submitted.



Period: August 2017

Type of Disturbance*	Number of Comments
Circling	5
Flying over home	950
Frequency of flights	1153
Hovering	10
Inquiry only	7
Late night/early morning	713
Low flying	1632
Other	25
Sustained noise (>5 minutes)	104
Unspecified	17
Unusually loud	3015
Vibration/rumbling	388
TOTAL	8,019



Note: * As reported by individuals.



Aircraft Noise Community Response Report Operations Receiving Two or More Comments Los Angeles International Airport

Period: August 2017

Date	Time	Operator/ Flight No.	Aircraft Type	Runway	Operation Detail	Comment Count
08/13/2017	2:38:08	AAL193	B77W	07R	East Departure during West Ops	2

Note

AAL AMERICAN AIRLINES



Aircraft Noise Community Response Report Deviations from Over-Ocean Operations (Between Midnight and 0630 Hours)

Los Angeles International Airport

Period : August 2017

Date	Start Time	End Time	Duration (hours:mins:secs)	Flow	Reason
8/1/2017	00:00:00	00:22:59	00:22:59	West Flow	Unknown
8/1/2017	06:04:00	06:29:59	00:25:59	West Flow	SoCal TRACON Advised
8/2/2017	00:00:00	00:39:59	00:39:59	West Flow	Volume
8/2/2017	06:06:00	06:29:59	00:23:59	West Flow	SoCal TRACON Decision
8/3/2017	00:00:00	00:43:59	00:43:59	West Flow	Volume
8/3/2017	06:12:00	06:29:59	00:17:59	West Flow	Unknown
8/4/2017	00:00:00	02:01:59	02:01:59	West Flow	Volume
8/4/2017	03:20:00	06:29:59	03:09:59	West Flow	Taxiway A Closed
8/5/2017	00:00:00	06:29:59	06:29:59	West Flow	Taxiway A Closed
8/6/2017	00:00:00	06:29:59	06:29:59	West Flow	Taxiway A Closed
8/7/2017	00:00:00	06:29:59	06:29:59	West Flow	Runway 25L Closed
8/8/2017	00:00:00	06:29:59	06:29:59	West Flow	Runway 25L Closed
8/9/2017	00:00:00	06:29:59	06:29:59	West Flow	Runway 25L Closed
8/10/2017	00:00:00	06:29:59	06:29:59	West Flow	Runway 25L Closed
8/11/2017	00:00:00	00:14:59	00:14:59	West Flow	Over Ocean Operations Transition
8/11/2017	05:45:00	06:29:59	00:44:59	West Flow	Low Ceilings
8/12/2017	00:00:00	00:14:59	00:14:59	West Flow	Volume and Low Ceilings
8/12/2017	05:10:00	06:29:59	01:19:59	West Flow	Low Ceilings
8/13/2017	00:00:00	06:29:59	06:29:59	West Flow	Runway 24L Closed
8/14/2017	00:00:00	06:29:59	06:29:59	West Flow	Runway Closure and Low Ceilings
8/15/2017	00:00:00	06:29:59	06:29:59	West Flow	Runway Closure and Low Ceilings
8/16/2017	00:00:00	06:29:59	06:29:59	West Flow	Runway 24R and 25R Closed
8/17/2017	00:00:00	06:29:59	06:29:59	West Flow	Runway 24R and 25R Closed
8/18/2017	00:00:00	06:29:59	06:29:59	West Flow	Runway 24L and 25R Closed



Aircraft Noise Community Response Report Deviations from Over-Ocean Operations (Between Midnight and 0630 Hours)

Los Angeles International Airport

Period : August 2017

Date	Start Time	End Time	Duration (hours:mins:secs)	Flow	Reason
8/19/2017	00:00:00	06:29:59	06:29:59	West Flow	Weather and RSA Project
8/20/2017	00:00:00	00:49:59	00:49:59	West Flow	Unknown
8/20/2017	05:55:00	06:29:59	00:34:59	West Flow	Unknown
8/21/2017	00:00:00	06:29:59	06:29:59	West Flow	Volume and RSA Project
8/22/2017	00:00:00	06:29:59	06:29:59	West Flow	Closure of Runway 25L for Extended Maintenance
8/23/2017	00:00:00	06:29:59	06:29:59	West Flow	Closure of Runway 25L for Extended Maintenance
8/24/2017	00:00:00	06:29:59	06:29:59	West Flow	Closure of Runway 25L for Extended Maintenance
8/25/2017	00:00:00	06:29:59	06:29:59	West Flow	Closure of Runway 25L for Extended Maintenance
8/26/2017	00:00:00	06:29:59	06:29:59	West Flow	Low Ceilings
8/27/2017	00:00:00	06:29:59	06:29:59	West Flow	Low Ceilings
8/28/2017	00:00:00	06:29:59	06:29:59	West Flow	Low Ceilings
8/29/2017	00:00:00	06:29:59	06:29:59	West Flow	Runway 24R Closed
8/30/2017	00:00:00	01:02:59	01:02:59	West Flow	Runway 25R Closed
8/30/2017	06:15:00	06:29:59	00:14:59	West Flow	SoCal TRACON Advised
8/31/2017	00:00:00	00:55:59	00:55:59	West Flow	Runway 24R Closed
8/31/2017	06:08:00	06:29:59	00:21:59	West Flow	Unknown

Page 9 of 9 Noise Management September 18, 2017