

Period: July 2017

Individuals Submitting Noise Comments

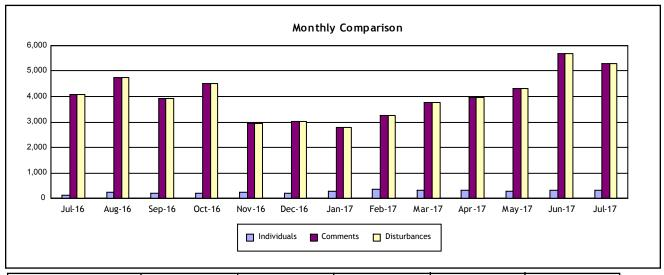
313

**Noise Comments Received** 

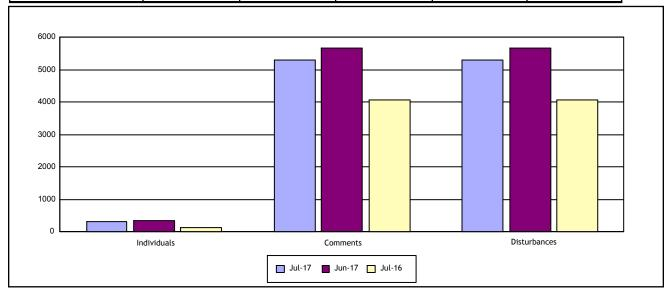
5,287

**Noise Disturbances Reported** 

5,287

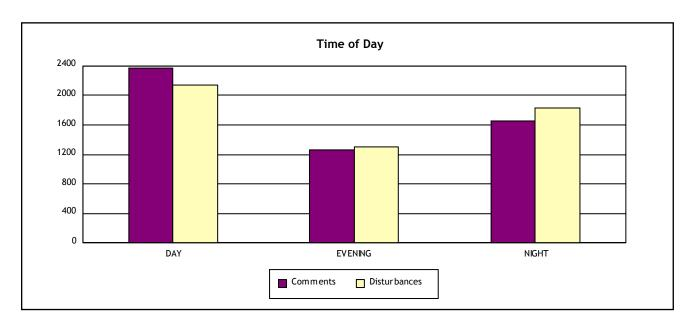


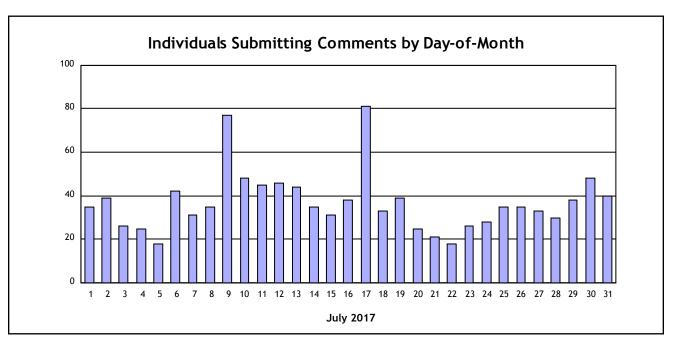
	July 2017	June 2017	% Change	July 2016	% Change
Individuals	313	330	-5%	133	135%
Comments	5,287	5,683	-7%	4,068	30%
Disturbances	5,287	5,683	-7%	4,068	30%





	Day	Evening	Night	
	( 7:00 am - 7:00 pm)	(7:00 pm - 10:00 pm)	(10:00 pm - 7:00 am)	
Comments	2,365	1,265	1,657	
Disturbances	2,146	1,309	1,832	







City	Individuals	Comments	Percentage of Comments*	
Alhambra	1	2	< 1%	
Calabasas	1	36	< 1%	
Cerritos	1	1	< 1%	
Costa Mesa	1	7	< 1%	
Culver City	26	759	14%	
El Segundo	6	7	< 1%	
Gardena	1	1	< 1%	
Hawthorne	9	40	< 1%	
Hermosa Beach	30	64	1%	
Huntington Beach	1	1	< 1%	
nglewood	22	161	3%	
a Habra	1	9	< 1%	
aguna Niguel	1	1	< 1%	
_awndale	3	3	< 1%	
os Angeles	88	2660	50%	
Malibu	4	52	< 1%	
Manhattan Beach	7	24	< 1%	
Montebello	2	2	< 1%	
Monterey Park	22	595	11%	
Newbury Park	2	4	< 1%	
Pacific Palisades	7	49	< 1%	
Palos Verdes Estates	1	1	< 1%	
Playa Del Rey	4	18	< 1%	
Rancho Palos Verdes	2	73	1%	
Redondo Beach	45	153	3%	
Rosemead	1	64	1%	
Rowland Heights	1	12	< 1%	
anta Cruz	1	3	< 1%	
Santa Monica	14	447	8%	
housand Oaks	3	24	< 1%	
Горапда	1	2	< 1%	
orrance	2	7	< 1%	
Whittier	1	4	< 1%	
Yucaipa	1	1	< 1%	
ΓΟΤΑL	313	5287	0 10 20 30 40 50 60	70 80 90 100

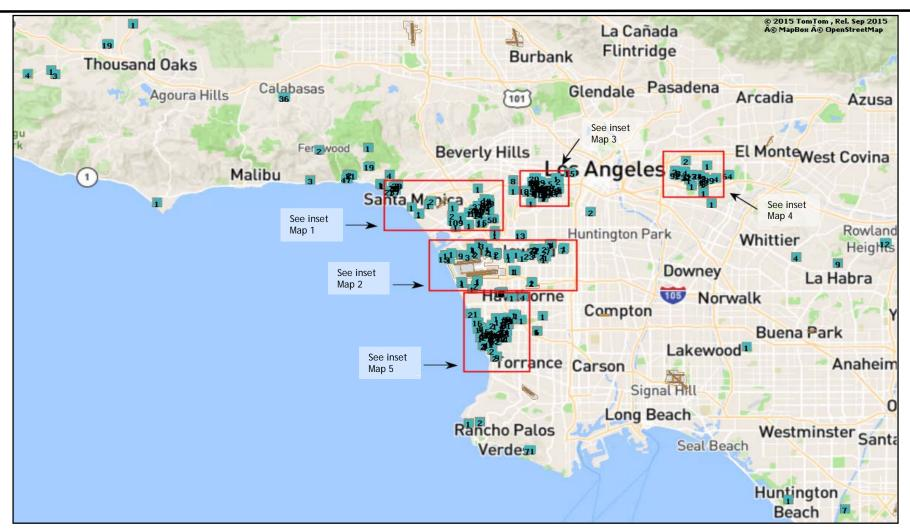
 $<sup>\</sup>ensuremath{^{\star}}$  All percentages are rounded to the nearest whole number.



## **Comment Distribution Map**

Los Angeles International Airport

Period: July 2017



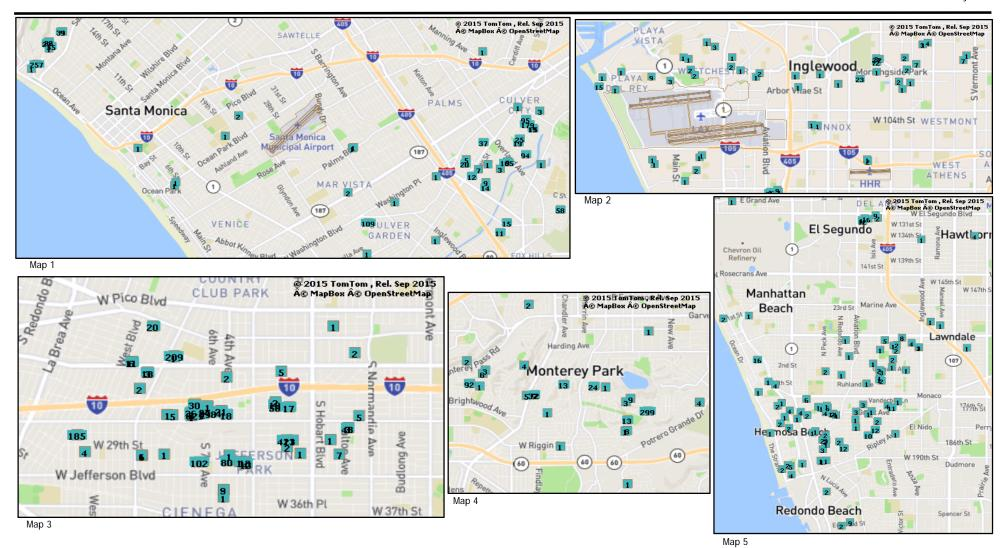
\*Box indicates the location of individual and the number within the box indicates number of comments submitted Note: Not included in map are comments received from Laguna Niguel, Santa Cruz, and Yucaipa, CA.



## **Comment Distribution Map**

Los Angeles International Airport

Period: July 2017

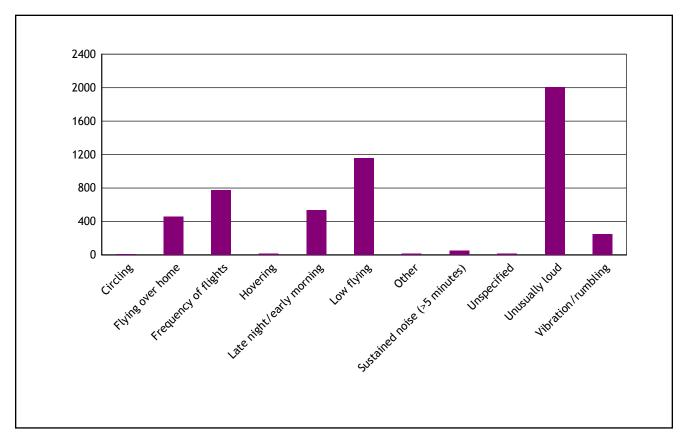


\*Box indicates the location of individual and the number within the box indicates number of comments submitted



Period: July 2017

Type of Disturbance*	Number of Comments		
Circling	9		
Flying over home	457		
Frequency of flights	775		
Hovering	17		
Late night/early morning	535		
Low flying	1156		
Other	14		
Sustained noise (>5 minutes)	52		
Unspecified	14		
Unusually loud	2008		
Vibration/rumbling	250		
TOTAL	5,287		



Note: \* As reported by individuals.



## Aircraft Noise Community Response Report Operations Receiving Two or More Comments Los Angeles International Airport

Date	Time	Operator/ Flight No.	Aircraft Type	Runway	Operation Detail	Comment Count
07/17/2017	3:42:42	EVA619	B744	07R	East Departure during Over Ocean	22
07/17/2017	2:30:25	QFA16	B744	07R	East Departure during Over Ocean	18
07/09/2017	0:16:25	AAL73	B77W	07R	East Departure during Over Ocean	10
07/17/2017	0:22:46	AAL73	B77W	07R	East Departure during West Ops	10
07/09/2017	1:05:58	CPA883	B77W	07R	East Departure during Over Ocean	9
07/09/2017	0:12:16	UAL98	B789	07R	East Departure during Over Ocean	7
07/09/2017	1:04:57	DAL41	B77L	07R	East Departure during Over Ocean	7
07/30/2017	0:31:54	QFA16	B744	07R	East Departure during West Ops	7
07/17/2017	0:20:34	VOZ2	B77W	07R	East Departure during West Ops	6
07/02/2017	2:49:13	AAL193	B77W	07R	East Departure during West Ops	5
07/09/2017	0:14:26	PAL103	B77W	07R	East Departure during Over Ocean	5
07/09/2017	1:44:26	CES578	B77W	07R	East Departure during Over Ocean	5
07/02/2017	2:23:33	CCA984	B77W	07R	East Departure during West Ops	4
07/09/2017	2:36:58	AAL193	B77W	07R	East Departure during Over Ocean	4
07/29/2017	1:41:05	QFA16	B744	07R	East Departure during West Ops	3
07/02/2017	0:59:03	DAL41	B77L	06R	East Departure during West Ops	2
07/02/2017	2:16:13	CSN446	B77L	07R	East Departure during West Ops	2
<u>Note</u>				7		
AAL	AMERICA	AN AIRLINES				
CCA	CCA AIR CHINA					
CES	CES CHINA EASTERN AIRLINES					
СРА	CATHAY PACIFIC AIRWAYS LTD					
CSN	CHINA SOUTHERN AIRLINES					
DAL	DELTA AIRLINES					
EVA	EVA AIRWAYS					
PAL	PHILIPPINE AIRLINES					
QFA	QANTAS AIRWAYS, LTD					
UAL	UNITED AIRLINES					
VOZ	VIRGIN A	AUSTRALIA		_		



Aircraft Noise Community Response Report Deviations from Over-Ocean Operations ( Between Midnight and 0630 Hours )

Los Angeles International Airport

Date	Start Time	End Time	<b>Duration</b> (hours:mins:secs)	Flow	Reason
7/1/2017	00:00:00	06:29:59	06:29:59	West Flow	Taxiway A Closed
7/2/2017	00:00:00	06:29:59	06:29:59	West Flow	Taxiway A Closed
7/3/2017	00:00:00	00:29:59	00:29:59	West Flow	Volume
7/3/2017	02:15:00	06:29:59	04:14:59	West Flow	Fog
7/4/2017	00:00:00	06:29:59	06:29:59	West Flow	Fog
7/5/2017	00:00:00	00:38:59	00:38:59	West Flow	Weather
7/5/2017	05:58:00	06:29:59	00:31:59	West Flow	SoCal TRACON Decision
7/6/2017	00:00:00	01:14:59	01:14:59	West Flow	Traffic Volume
7/6/2017	06:19:00	06:29:59	00:10:59	West Flow	West Operations Transition
7/7/2017	00:00:00	00:19:59	00:19:59	West Flow	Unknown
7/7/2017	06:20:00	06:29:59	00:09:59	West Flow	West Operations Transition
7/8/2017	00:00:00	00:31:59	00:31:59	West Flow	Unknown
7/8/2017	06:16:00	06:29:29	00:13:29	West Flow	West Operations Transition
7/9/2017	06:20:00	06:29:59	00:09:59	West Flow	West Operations Transition
7/10/2017	00:00:00	06:29:59	06:29:59	West Flow	Runway Closure (25L)
7/11/2017	00:00:00	06:29:59	06:29:59	West Flow	Runway Closure (25L)
7/12/2017	00:00:00	06:29:59	06:29:59	West Flow	Runway Closure (25L)
7/13/2017	00:00:00	06:29:59	06:29:59	West Flow	Runway Closure (25L)
7/14/2017	00:00:00	06:29:59	06:29:59	West Flow	Runway Closure (24L and 24R)
7/15/2017	00:00:00	06:29:59	06:29:59	West Flow	Runway Closure
7/16/2017	00:00:00	02:39:59	02:39:59	West Flow	Airport Design Group VI Aircraft
7/16/2017	06:00:00	06:29:59	00:29:59	West Flow	SoCal TRACON Decision
7/17/2017	00:00:00	01:24:59	01:24:59	West Flow	Volume
7/17/2017	05:40:00	06:29:59	00:49:59	West Flow	Unknown



## Aircraft Noise Community Response Report Deviations from Over-Ocean Operations ( Between Midnight and 0630 Hours )

Los Angeles International Airport

Date	Start Time	End Time	<b>Duration</b> (hours:mins:secs)	Flow	Reason
7/18/2017	00:00:00	06:29:59	06:29:59	West Flow	Weather and Runway Closure
7/19/2017	00:00:00	01:55:59	01:55:59	West Flow	Weather
7/19/2017	06:09:00	06:29:59	00:20:59	West Flow	Volume
7/20/2017	00:00:00	01:59:59	01:59:59	West Flow	Traffic
7/20/2017	05:58:00	06:29:59	00:31:59	West Flow	SoCal TRACON Decision
7/21/2017	00:00:00	00:46:59	00:46:59	West Flow	Surface Congestion
7/21/2017	06:27:00	06:29:59	00:02:59	West Flow	West Operations Transition
7/22/2017	00:00:00	00:23:59	00:23:59	West Flow	Airport Design Group VI Departures
7/22/2017	06:13:00	06:29:59	00:16:59	West Flow	Unknown
7/23/2017	00:00:00	00:14:59	00:14:59	West Flow	Late Arrivals
7/23/2017	05:56:00	06:29:59	00:33:59	West Flow	SoCal TRACON Decision
7/24/2017	00:00:00	06:29:59	06:29:59	West Flow	Runway Closure (25L)
7/25/2017	00:00:00	06:29:59	06:29:59	West Flow	Runway Closure (25L)
7/26/2017	00:00:00	06:29:59	06:29:59	West Flow	Runway Closure (25L)
7/27/2017	00:00:00	06:29:59	06:29:59	West Flow	Runway Closure (25L)
7/28/2017	00:00:00	00:26:59	00:26:59	West Flow	Volume
7/29/2017	00:00:00	06:29:59	06:29:59	West Flow	Low Ceilings
7/30/2017	00:00:00	00:14:59	00:14:59	West Flow	Low Ceilings
7/30/2017	06:11:00	06:29:59	00:18:59	West Flow	Unknown
7/31/2017	00:00:00	06:29:59	06:29:59	West Flow	Low Ceilings