

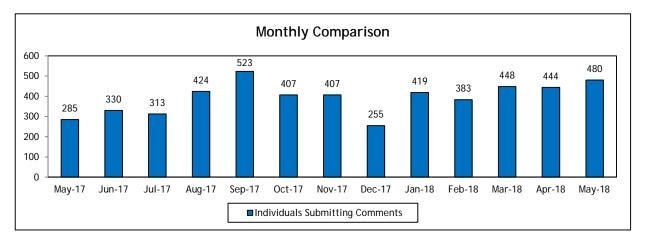
480

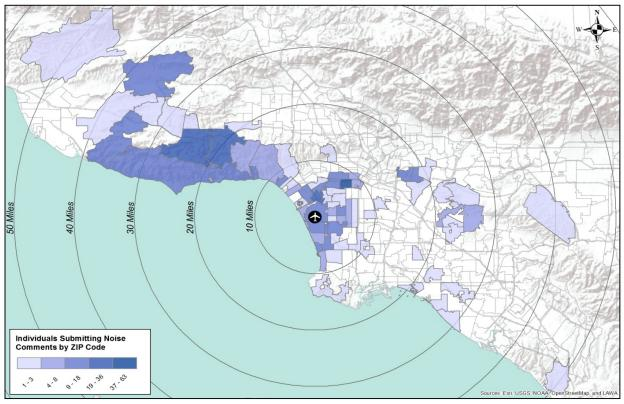
Period : May 2018

Aircraft Noise Comment Report

This report summarizes comments received from individuals regarding LAX aircraft noise. Comments are submitted via the Noise Comment Form on the LAX Noise web page or WebTrak, the LAX PlaneNoise Mobile App, or the 24-hr Noise Comment Phone Line. Noise comments are an important component of aircraft noise analysis and management. Comments provide information to understand noise disturbances, help determine emerging issues, and enable LAWA to provide useful feedback.

Individuals Submitting Noise Comments





Note: Ranges in the map are classified using Jenks Classfication Method.



480

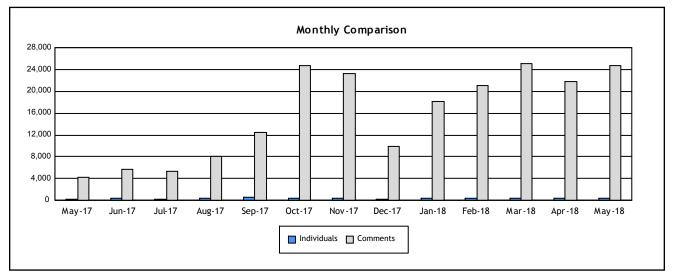
24,692

Period : May 2018

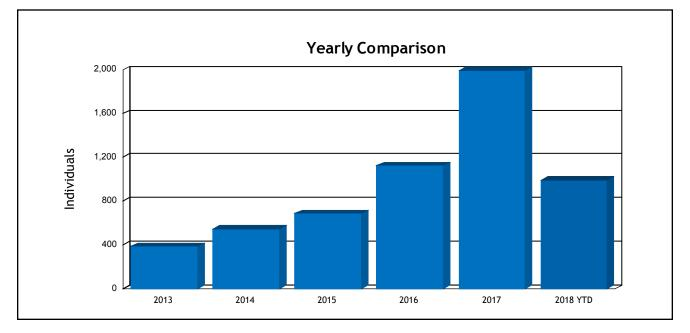


Individuals Submitting Noise Comments

Noise Comments Received



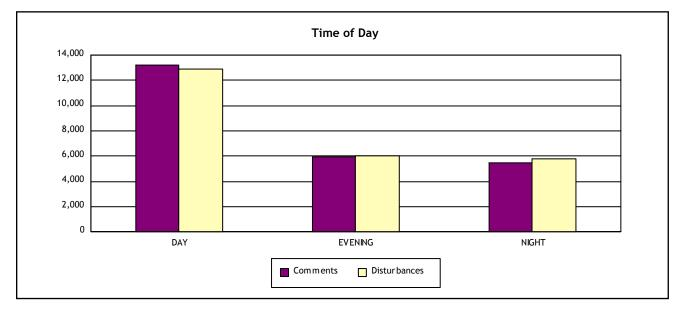
	May 2018	April 2018	% Change	May 2017	% Change
Individuals	480	444	8%	285	68%
Comments	24,692	21,709	14%	4,307	473%

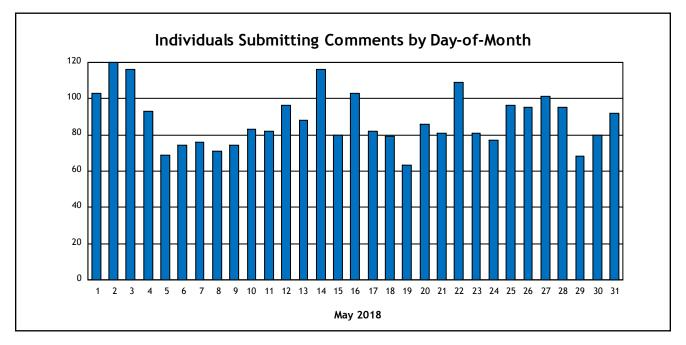




Period : May 2018

	Day (7:00 am - 7:00 pm)	Evening (7:00 pm - 10:00 pm)	Night	
Comments	13,196	5,983	(10:00 pm - 7:00 am) 5,513	
Disturbances	12,886	6,036	5,770	







Period:May 2018

City	Individuals	Comments	Percentage of Comments*
Agoura Hills	21	706	3%
Calabasas	37	4,571	19%
Camarillo	1	1	< 1%
Carson	1	1	< 1%
Chino Hills	1	1	< 1%
Culver City	44	3,423	14%
El Segundo	16	88	< 1%
Gardena	1	1	< 1%
Hacienda Heights	2	2	< 1%
Hawthorne	10	41	< 1%
Hermosa Beach	9	53	< 1%
Huntington Beach	2	45	< 1%
Huntington Park	2	2	< 1%
Inglewood	25	616	2%
Jurupa Valley	1	7	< 1%
La Habra	4	7	< 1%
La Mirada	1	1	< 1%
aguna Niguel	1	2	< 1%
_akewood	2	11	< 1%
Lawndale	1	1	< 1%
Long Beach	1	3	< 1%
Los Alamitos	2	11	< 1%
_os Angeles	141	12,361	50%
Malibu	16	184	< 1%
Aanhattan Beach	5	23	< 1%
Marina Del Rey	1	1	< 1%
Montebello	2	5	< 1%
Nonterey Park	29	755	3%
Moorpark	12	29	< 1%
Newbury Park	8	25	< 1%
Oak Park	2	7	< 1%
Pacific Palisades	6	221	< 1%
Playa Del Rey	4	18	< 1%
Rancho Palos Verdes	2	61	< 1%
Redondo Beach	18	62	< 1%
Rosemead	3	141	< 1%
Santa Monica	22	945	4%



Period:May 2018

TOTAL	480	24,692	0 10 20 30 40 50 60 70 80 90 100
Woodland Hills	1	1	< 1%
Whittier	6	22	< 1%
Westminster	1	2	< 1%
Westchester	1	1	< 1%
Torrance	2	4	< 1%
Topanga	4	84	< 1%
Thousand Oaks	7	112	< 1%
Santa Rosa Valley	1	1	< 1%
Santa Paula	1	33	< 1%

 * All percentages are rounded to the nearest whole number.

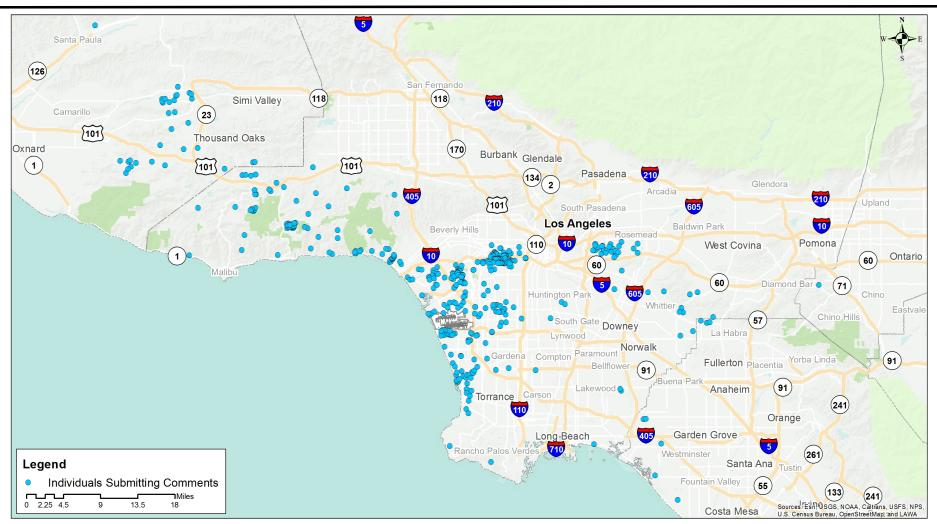


Aircraft Noise Comment Report

Comment Distribution Map

Los Angeles International Airport

Period: May 2018



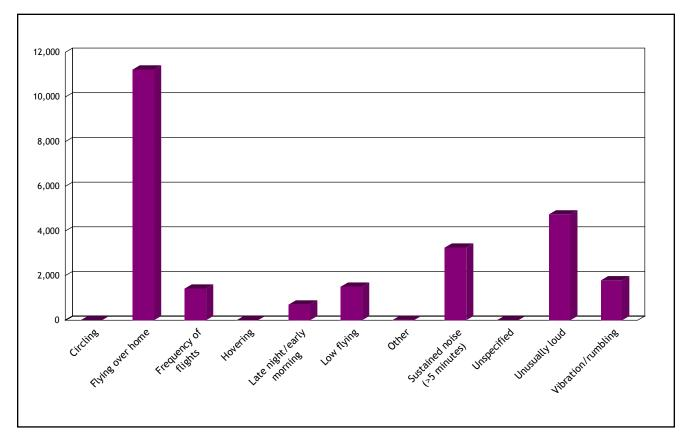
 $\mbox{``Circle indicates the location of the individual submitting comments.}$

Note: Not included in the map are individuals submitting comments from Jurupa Valley and Laguna Niguel, CA.



Period : May 2018

Type of Concern*	Number of Comments
Circling	6
Flying over home	11,230
Frequency of flights	1,422
Hovering	7
Late night/early morning	708
Low flying	1,508
Other	21
Sustained noise (>5 minutes)	3,256
Unspecified	2
Unusually loud	4,741
Vibration/rumbling	1,791
TOTAL	24,692



Note: * As reported by individuals.



Aircraft Noise Comment Report Deviations from Over-Ocean Operations (Between Midnight and 0630 Hours) Los Angeles International Airport Period : May 2018

Date	Start Time	End Time	Duration (hours:mins:secs)	Flow	Reason
5/1/2018	00:00:00	06:29:59	06:29:59	West Flow	Runway Closure
5/2/2018	00:00:00	06:29:59	06:29:59	West Flow	Runway Closure
5/3/2018	00:00:00	03:34:59	03:34:59	West Flow	Runway Closure
5/3/2018	06:15:00	06:29:59	00:14:59	West Flow	Westerly Operations Transition
5/4/2018	00:00:00	06:29:59	06:29:59	West Flow	Runway Closure
5/5/2018	00:00:00	00:02:59	00:02:59	West Flow	Over Ocean Operations Transition
5/7/2018	00:00:00	00:19:59	00:19:59	West Flow	Unknown
5/7/2018	06:15:00	06:29:59	00:14:59	West Flow	Westerly Operations Transition
5/8/2018	00:00:00	00:44:59	00:44:59	West Flow	Unknown
5/8/2018	01:10:00	06:29:59	05:19:59	West Flow	Weather
5/9/2018	04:25:00	06:29:59	02:04:59	West Flow	Low Ceilings
5/10/2018	00:00:00	06:29:59	06:29:59	West Flow	Volume
5/11/2018	00:00:00	06:29:59	06:29:59	West Flow	Runway and Taxiway Closures
5/12/2018	00:00:00	00:04:59	00:04:59	West Flow	Over Ocean Operations Transition
5/12/2018	06:14:00	06:29:59	00:15:59	West Flow	Westerly Operations Transition
5/13/2018	00:00:00	00:09:59	00:09:59	West Flow	SoCal TRACON Request
5/14/2018	00:00:00	06:29:59	06:29:59	West Flow	Runway Closure
5/15/2018	00:00:00	06:29:59	06:29:59	West Flow	Runway Closure
5/16/2018	00:00:00	06:29:59	06:29:59	West Flow	Runway Closure
5/17/2018	00:00:00	02:01:59	02:01:59	West Flow	Winds
5/17/2018	06:20:00	06:29:59	00:09:59	West Flow	Westerly Operations Transition
5/18/2018	00:00:00	00:44:59	00:44:59	West Flow	Volume
5/18/2018	06:28:00	06:29:59	00:01:59	West Flow	Westerly Operations Transition
5/19/2018	00:00:00	00:29:59	00:29:59	West Flow	Volume



Aircraft Noise Comment Report Deviations from Over-Ocean Operations (Between Midnight and 0630 Hours) Los Angeles International Airport Period : May 2018

Date	Start Time	End Time	Duration (hours:mins:secs)	Flow	Reason
5/20/2018	00:00:00	06:29:59	06:29:59	West Flow	Volume
5/21/2018	00:00:00	00:28:59	00:28:59	West Flow	Volume
5/22/2018	00:00:00	06:29:59	06:29:59	West Flow	Airfield Closures, City Operations Request
5/23/2018	00:00:00	06:29:59	06:29:59	West Flow	Runway and Taxiway Closures
5/24/2018	00:00:00	06:29:59	06:29:59	West Flow	Runway and Taxiway Closures
5/25/2018	00:00:00	06:29:59	06:29:59	West Flow	Runway and Taxiway Closures
5/26/2018	00:00:00	06:29:59	06:29:59	West Flow	Wind
5/27/2018	00:00:00	06:29:59	06:29:59	West Flow	Wind
5/28/2018	00:00:00	00:04:59	00:04:59	West Flow	SoCal TRACON Request
5/28/2018	06:17:00	06:29:59	00:12:59	West Flow	Westerly Operations Transition
5/29/2018	00:00:00	06:29:59	06:29:59	West Flow	Low Ceilings, Flight Check
5/30/2018	00:00:00	06:29:59	06:29:59	West Flow	Weather
5/31/2018	00:00:00	06:29:59	06:29:59	West Flow	Runway Closure

Note: This data is from the Federal Aviation Administration Air Traffic Control Tower Log. If the data is not available, the reason is listed as "Unknown".