

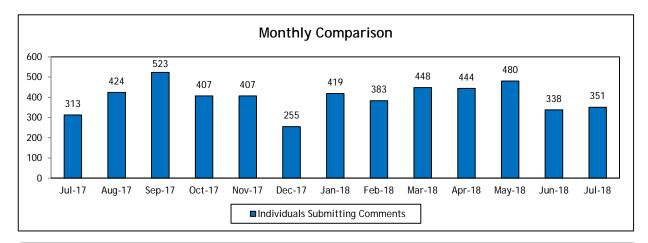
Period : July 2018

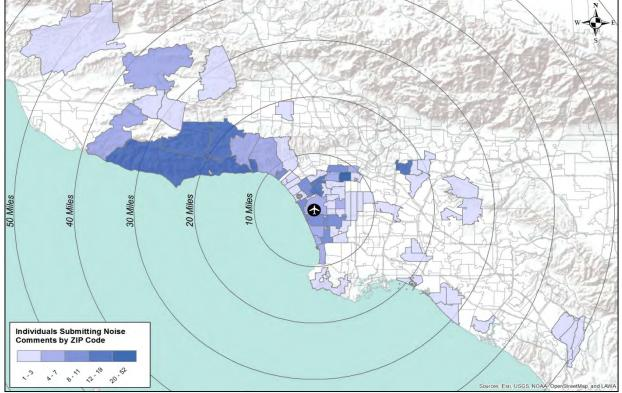
Aircraft Noise Comment Report

This report summarizes comments received from individuals regarding LAX aircraft noise. Comments are submitted via the Noise Comment Form on the LAX Noise web page or WebTrak, the LAX PlaneNoise Mobile App, or the 24-hr Noise Comment Phone Line. Noise comments are an important component of aircraft noise analysis and management. Comments provide information to understand noise disturbances, help determine emerging issues, and enable LAWA to provide useful feedback.

Individuals Submitting Noise Comments

351





Note: Ranges in the map are classified using Jenks Classfication Method.



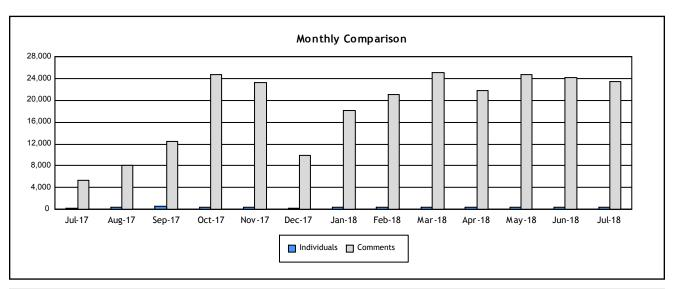
Period: July 2018

Individuals Submitting Noise Comments

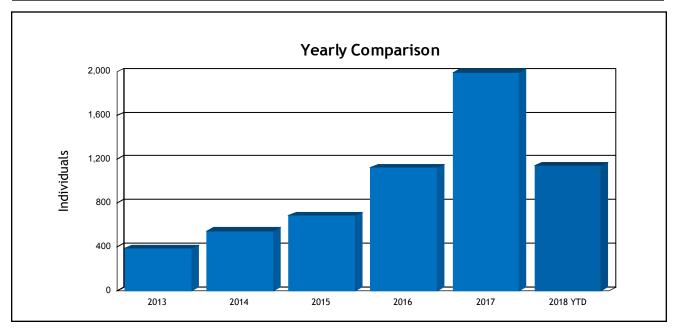
351

Noise Comments Received

23,359



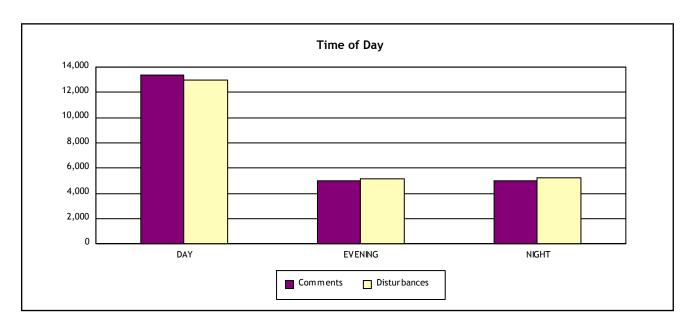
	July 2018	June 2018	% Change	July 2017	% Change
Individuals	351	338	4%	313	12%
Comments	23,359	24,227	-4%	5,287	342%

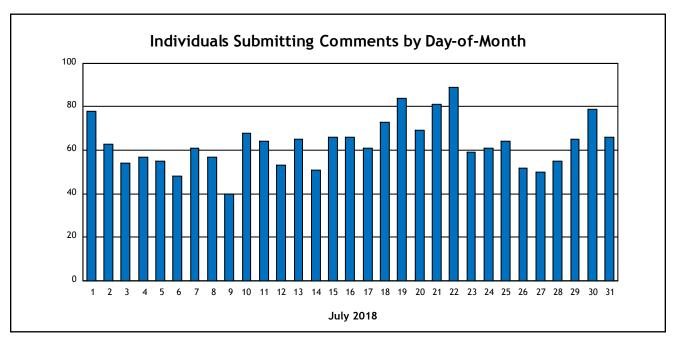




Period: July 2018

	Day	Evening	Night	
	(7:00 am - 7:00 pm)	(7:00 pm - 10:00 pm)	(10:00 pm - 7:00 am)	
Comments	13,375	4,969	5,015	
Disturbances	12,991	5,125	5,243	







Period:July 2018

City	Individuals	Comments 530	Percentage of Comments*	
Agoura Hills	14		2%	
Big Bear City	2	3	< 1%	
Big Bear Lake	1	1	< 1%	
Calabasas	20	5,035	22%	
osta Mesa	1	5	< 1%	
ulver City	30	3,795	16%	
l Segundo	10	29	< 1%	
ardena	1	1	< 1%	
acienda Heights	1	1	< 1%	
awthorne	11	40	< 1%	
ermosa Beach	6	17	< 1%	
untington Beach	4	32	< 1%	
lyllwild	5	163	< 1%	
nglewood	11	577	2%	
urupa Valley	1	2	< 1%	
a Habra	1	4	< 1%	
ake Forest	1	2	< 1%	
akewood	1	1	< 1%	
awndale	1	1	< 1%	
ong Beach	2	7	< 1%	
os Angeles	107	10,378	44%	
alibu	14	383	2%	
anhattan Beach	5	27	< 1%	
arina Del Rey	1	1	< 1%	
ission Viejo	2	2	< 1%	
ontebello	1	1	< 1%	
onterey Park	17	260	1%	
oorpark	6	41	< 1%	
ewbury Park	4	15	< 1%	
acific Palisades	5	42	< 1%	
aya Del Rey	9	33	< 1%	
ancho Palos Verdes	2	135	< 1%	
edondo Beach	16	306	1%	
osemead	2	23	< 1%	
anta Monica	16	1,348	6%	
anta Paula	1	25	< 1%	
mi Valley	1	1	< 1%	



LAX
Los Angeles
World Airports

TOTAL	351	23,359	0 10 20 30 40 50 60 70 80 90 100
Whittier	1	1	< 1%
/enice	1	1	< 1%
Van Nuys	1	1	< 1%
Torrance	1	3	< 1%
Topanga	5	36	< 1%
Thousand Oaks	7	48	< 1%
Sugarloaf	1	1	< 1%
South Gate	1	1	< 1%

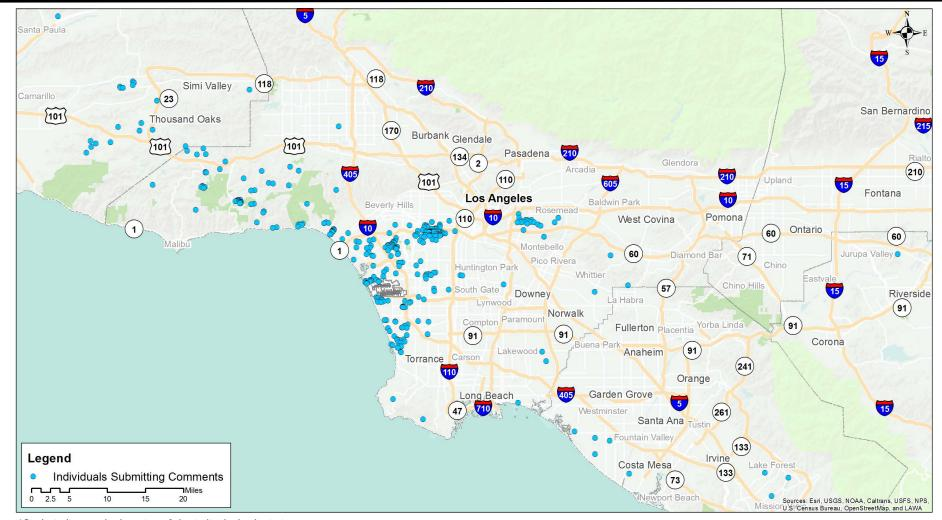
^{*} All percentages are rounded to the nearest whole number.

Aircraft Noise Comment Report

Comment Distribution Map

Los Angeles International

Airport Period: July 2018



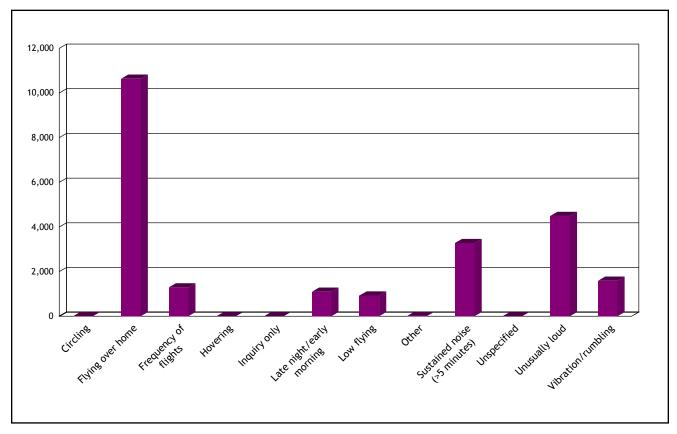
*Circle indicates the location of the individual submitting comments.

Note: Map does not include individuals located in Idyllwild, Big Bear City, Big Bear Lake, and Sugarloaf, CA



Period: July 2018

Type of Concern*	Number of Comments
Circling	13
Flying over home	10,635
Frequency of flights	1,293
Hovering	4
Inquiry only	5
Late night/early morning	1,098
Low flying	932
Other	15
Sustained noise (>5 minutes)	3,278
Unspecified	3
Unusually loud	4,493
Vibration/rumbling	1,590
TOTAL	23,359



Note: * As reported by individuals.



Aircraft Noise Comment Report Deviations from Over-Ocean Operations (Between Midnight and 0630 Hours)

Los Angeles International Airport

Period : July 2018

Date	Start Time	End Time	Duration (hours:mins:secs)	Flow	Reason
7/2/2018	00:00:00	00:04:59	00:04:59	West Flow	Over Ocean Operations Transition
7/3/2018	00:00:00	00:44:59	00:44:59	West Flow	Weather
7/3/2018	06:27:00	06:29:59	00:02:59	West Flow	Westerly Operations Transition
7/5/2018	00:00:00	06:29:59	06:29:59	West Flow	Clouds at Beach/Wind
7/6/2018	00:00:00	00:49:59	00:49:59	West Flow	Volume
7/7/2018	00:00:00	00:06:59	00:06:59	West Flow	Over Ocean Operations Transition
7/7/2018	06:25:00	06:29:59	00:04:59	West Flow	Westerly Operations Transition
7/9/2018	00:00:00	00:11:59	00:11:59	West Flow	Volume
7/10/2018	00:00:00	06:29:59	06:29:59	West Flow	Runway Closure
7/11/2018	00:00:00	00:04:59	00:04:59	West Flow	Over Ocean Operations Transition
7/11/2018	05:58:00	06:29:59	00:31:59	West Flow	Fog/Ceiling/Visibility at the Beach
7/12/2018	00:00:00	00:46:59	00:46:59	West Flow	Low Ceilings
7/12/2018	06:18:00	06:29:59	00:11:59	West Flow	Westerly Operations Transition
7/13/2018	00:00:00	06:29:59	06:29:59	West Flow	Low Ceilings
7/15/2018	00:00:00	00:03:59	00:03:59	West Flow	Over Ocean Operations Transition
7/16/2018	00:00:00	02:20:59	02:20:59	West Flow	Low Ceilings at Beach
7/18/2018	00:00:00	06:29:59	06:29:59	West Flow	Weather
7/19/2018	00:00:00	01:09:59	01:09:59	West Flow	Airport Design Group VI Departures and Volume
7/19/2018	05:25:00	06:29:59	01:04:59	West Flow	Low Ceilings
7/20/2018	00:00:00	01:19:59	01:19:59	West Flow	Airport Design Group VI Departures and Volume
7/21/2018	00:00:00	06:29:59	06:29:59	West Flow	City Operations Request due to Taxiway Closure
7/22/2018	00:00:00	02:34:59	02:34:59	West Flow	Low Ceilings
7/22/2018	06:23:00	06:29:59	00:06:59	West Flow	Westerly Operations Transition
7/25/2018	00:00:00	00:19:59	00:19:59	West Flow	SoCal TRACON Request



Aircraft Noise Comment Report Deviations from Over-Ocean Operations

(Between Midnight and 0630 Hours)
Los Angeles International Airport

Period : July 2018

Date	Start Time	End Time	Duration (hours:mins:secs)	Flow	Reason
7/25/2018	05:45:00	06:29:59	00:44:59	West Flow	SoCal TRACON Request
7/26/2018	00:00:00	06:29:59	06:29:59	West Flow	Weather
7/27/2018	00:00:00	06:29:59	06:29:59	West Flow	Weather
7/28/2018	00:00:00	06:29:59	06:29:59	West Flow	Weather
7/29/2018	00:00:00	01:08:59	01:08:59	West Flow	Weather
7/29/2018	04:15:00	06:29:59	02:14:59	West Flow	Ceilings and Increasing Traffic Volume
7/30/2018	00:00:00	01:12:59	01:12:59	West Flow	Weather
7/31/2018	00:00:00	06:29:59	06:29:59	West Flow	SoCal TRACON Request

Note: This data is from the Federal Aviation Administration Air Traffic Control Tower Log. If the data is not available, the reason is listed as "Unknown".