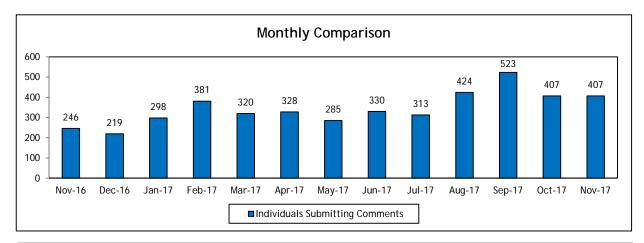


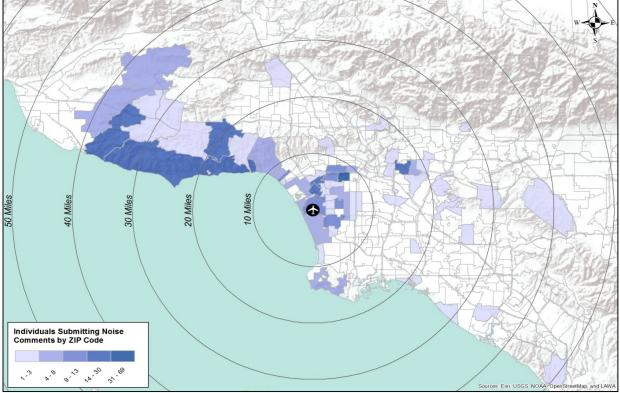
Aircraft Noise Comment Report

This report summarizes comments received from individuals regarding LAX aircraft noise. Comments are submitted via the Noise Comment Form on the LAX Noise web page or WebTrak, the LAX PlaneNoise Mobile App, or the 24-hr Noise Comment Phone Line. Noise comments are an important component of aircraft noise analysis and management. Comments provide information to understand noise disturbances, help determine emerging issues, and enable LAWA to provide useful feedback.

Individuals Submitting Noise Comments

407





Note: Ranges in the map are classified using Jenks Classfication Method.

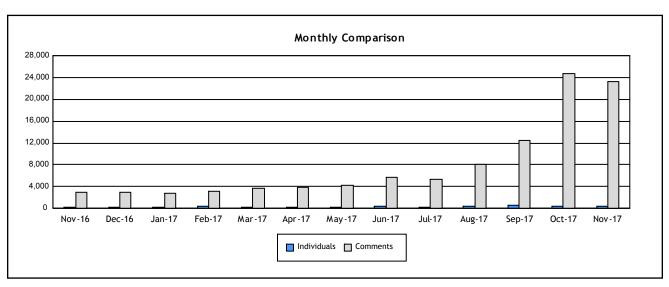


Individuals Submitting Noise Comments

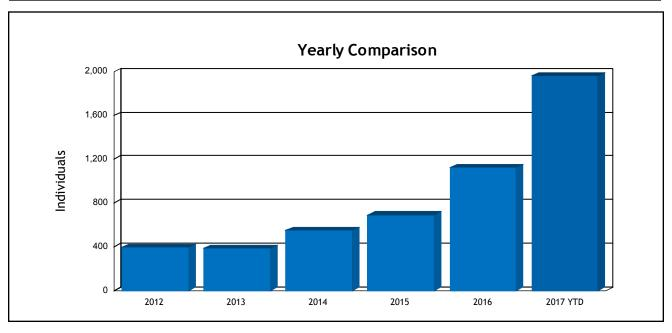
407

Noise Comments Received

23,290

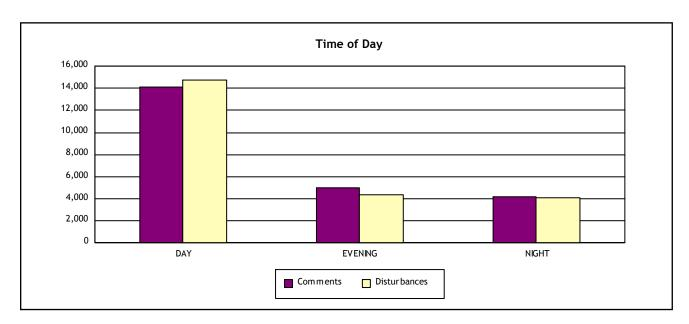


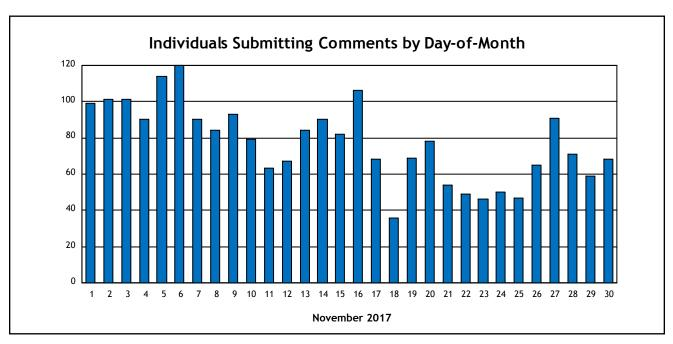
| | November 2017 | October 2017 | % Change | November 2016 | % Change |
|-------------|---------------|--------------|----------|---------------|----------|
| Individuals | 407 | 407 | 0% | 246 | 65% |
| Comments | 23,290 | 24,646 | -6% | 2,936 | 693% |





| | Day | Evening | Night |
|--------------|----------------------|----------------------|----------------------|
| | (7:00 am - 7:00 pm) | (7:00 pm - 10:00 pm) | (10:00 pm - 7:00 am) |
| Comments | 14,120 | 4,965 | 4,205 |
| Disturbances | 14,751 | 4,408 | 4,131 |







| City | Individuals | Comments | Percentage of Comments* | |
|---------------------|-------------|----------|-------------------------|-----------------|
| Agoura Hills | 3 | 4 | < 1% | |
| Bell | 1 | 1 | < 1% | |
| Bradbury | 1 | 1 | < 1% | |
| Calabasas | 18 | 5,130 | 22% | |
| Chino Hills | 1 | 3 | < 1% | |
| Costa Mesa | 1 | 2 | < 1% | |
| Culver City | 48 | 2,683 | 12% | |
| El Segundo | 8 | 31 | < 1% | |
| Fullerton | 1 | 1 | < 1% | |
| Glendale | 1 | 1 | < 1% | |
| Granada Hills | 1 | 12 | < 1% | |
| Hawthorne | 10 | 88 | < 1% | |
| Hermosa Beach | 6 | 19 | < 1% | |
| Huntington Beach | 1 | 3 | < 1% | |
| Inglewood | 17 | 55 | < 1% | |
| Laguna Niguel | 1 | 8 | < 1% | |
| _akewood | 1 | 19 | < 1% | |
| _awndale | 1 | 1 | < 1% | |
| _ong Beach | 1 | 17 | < 1% | |
| os Angeles | 143 | 10,730 | 46% | |
| Malibu | 21 | 1,541 | 7% | |
| Manhattan Beach | 4 | 14 | < 1% | |
| Montebello | 1 | 2 | < 1% | |
| Monterey Park | 23 | 392 | 2% | |
| Moorpark | 4 | 36 | < 1% | |
| Newbury Park | 13 | 215 | < 1% | |
| Pacific Palisades | 7 | 196 | < 1% | |
| Playa Del Rey | 8 | 45 | < 1% | |
| Playa Vista | 1 | 1 | < 1% | |
| Rancho Palos Verdes | 4 | 383 | 2% | |
| Redondo Beach | 7 | 25 | < 1% | |
| Rosemead | 1 | 59 | < 1% | |
| Rowland Heights | 1 | 6 | < 1% | |
| Santa Monica | 24 | 1,369 | 6% | |
| Santa Rosa Valley | 7 | 8 | < 1% | |
| Thousand Oaks | 7 | 122 | < 1% | |
| Гораnga | 3 | 49 | < 1% | |
| Westlake Village | 2 | 3 | < 1% | |
| Whittier | 4 | 15 | < 1% | |
| TOTAL | 407 | 23,290 | 0 10 20 30 40 50 | 60 70 80 90 100 |

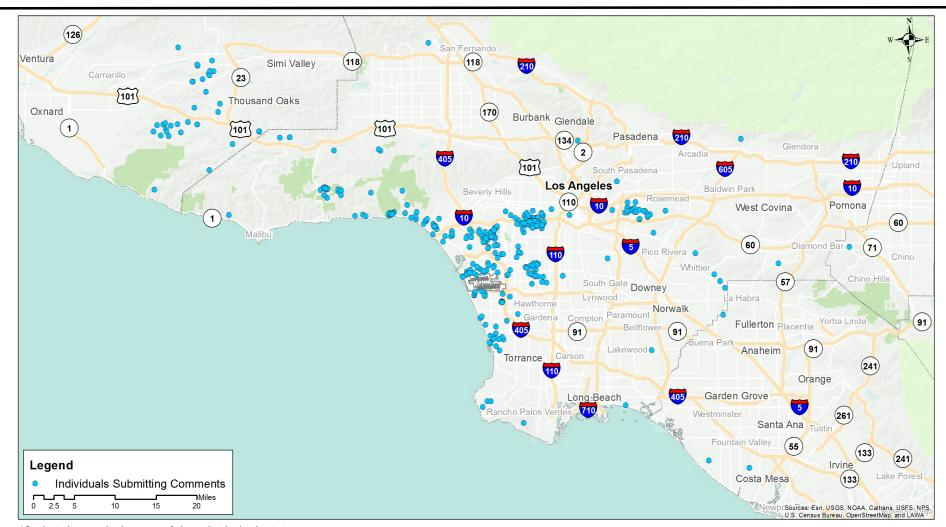
 $[\]ensuremath{^{*}}\xspace$ All percentages are rounded to the nearest whole number.

Aircraft Noise Comment Report

Comment Distribution Map

Los Angeles International Airport

Period: December 2017

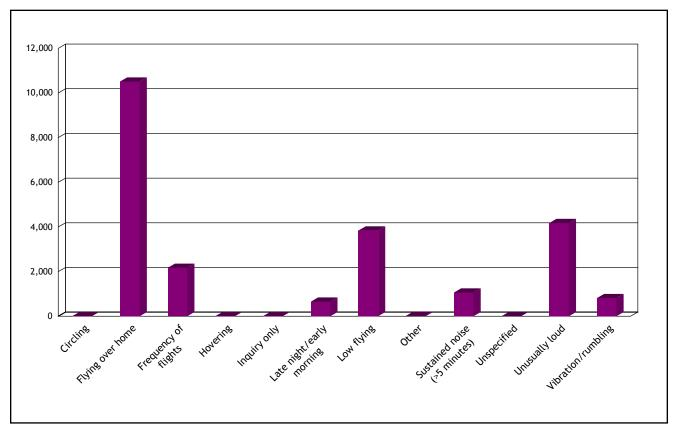


*Circle indicates the location of the individual submitting comments.

Note: Not included in the map are individuals submitting comments from Laguna Niguel, CA.



| Type of Concern* | Number of Comments | | |
|------------------------------|--------------------|--|--|
| Circling | 9 | | |
| Flying over home | 10,511 | | |
| Frequency of flights | 2,174 | | |
| Hovering | 7 | | |
| Inquiry only | 8 | | |
| Late night/early morning | 654 | | |
| Low flying | 3,845 | | |
| Other | 26 | | |
| Sustained noise (>5 minutes) | 1,061 | | |
| Unspecified | 5 | | |
| Unusually loud | 4,176 | | |
| Vibration/rumbling | 814 | | |
| TOTAL | 23,290 | | |



Note: * As reported by individuals.



Aircraft Noise Comment Report Deviations from Over-Ocean Operations

(Between Midnight and 0630 Hours) Los Angeles International Airport

Period : November 2017

| Date | Start Time | End Time | Duration (hours:mins:secs) | Flow | Reason |
|------------|---------------|-------------|-------------------------------|-----------|---|
| 11/1/2017 | 00:00:00 | 06:29:59 | 06:29:59 | West Flow | Runway 25L/07R Closed |
| 11/2/2017 | 00:00:00 | 06:29:59 | 06:29:59 | West Flow | Runway 25L/07R Closed |
| 11/3/2017 | 06:09:00 | 06:29:59 | 00:20:59 | West Flow | SoCal TRACON Request |
| 11/4/2017 | 00:00:00 | 00:24:59 | 00:24:59 | West Flow | Volume |
| 11/4/2017 | 06:00:00 | 06:29:59 | 00:29:59 | West Flow | SoCal TRACON Decision |
| 11/5/2017 | 00:00:00 | 06:29:59 | 06:29:59 | West Flow | Winds |
| 11/6/2017 | 00:00:00 | 00:14:59 | 00:14:59 | West Flow | Over Ocean Operation Transition |
| 11/6/2017 | 02:19:00 | 04:16:59 | 01:57:59 | West Flow | Runway 24L/06R Closure |
| 11/6/2017 | 05:58:00 | 06:29:59 | 00:31:59 | West Flow | SoCal TRACON Decision |
| 11/7/2017 | 00:00:00 | 00:52:59 | 00:52:59 | West Flow | Volume |
| 11/8/2017 | 00:00:00 | 00:36:59 | 00:36:59 | West Flow | Volume |
| 11/8/2017 | 06:15:00 | 06:29:59 | 00:14:59 | West Flow | SoCal TRACON Request |
| 11/9/2017 | 00:00:00 | 06:29:59 | 06:29:59 | West Flow | Winds 270 Degrees at 10 Knots |
| 11/10/2017 | 00:00:00 | 02:47:59 | 02:47:59 | West Flow | Winds 250 Degrees at 13 Knots |
| 11/10/2017 | 06:15:00 | 06:29:59 | 00:14:59 | West Flow | Westerly Operations Transition |
| 11/11/2017 | 06:18:00 | 06:29:59 | 00:11:59 | West Flow | Westerly Operations Transition |
| 11/13/2017 | 00:00:00 | 06:29:59 | 06:29:59 | West Flow | Runway 25L/07R Closure |
| 11/14/2017 | 00:00:00 | 00:59:59 | 00:59:59 | West Flow | Volume |
| 11/14/2017 | 05:30:00 | 06:29:59 | 00:59:59 | West Flow | Aircraft Design Group VI and Runway Closure |
| 11/15/2017 | 00:00:00 | 01:34:59 | 01:34:59 | West Flow | Pending Runway Closure |
| 11/15/2017 | 06:14:00 | 06:29:59 | 00:15:59 | West Flow | SoCal TRACON Advised |
| 11/16/2017 | 00:00:00 | 00:46:59 | 00:46:59 | West Flow | Pending Runway Closure |
| 11/16/2017 | 04:36:00 | 06:29:59 | 01:53:59 | West Flow | SoCal TRACON Request |
| 11/17/2017 | 06:22:00 | 06:29:59 | 00:07:59 | West Flow | Westerly Operations Transition |



Aircraft Noise Comment Report Deviations from Over-Ocean Operations

(Between Midnight and 0630 Hours)
Los Angeles International Airport

Period: November 2017

| Date | Start Time | End Time | Duration (hours:mins:secs) | Flow | Reason |
|------------|---------------|-------------|-------------------------------|-----------|--------------------------------|
| 11/18/2017 | 00:00:00 | 00:36:59 | 00:36:59 | West Flow | SoCal TRACON Request |
| 11/18/2017 | 06:11:00 | 06:29:59 | 00:18:59 | West Flow | Unknown |
| 11/19/2017 | 00:00:00 | 00:09:59 | 00:09:59 | West Flow | SoCal TRACON Request |
| 11/19/2017 | 06:10:00 | 06:29:59 | 00:19:59 | West Flow | Unknown |
| 11/20/2017 | 06:00:00 | 06:29:59 | 00:29:59 | West Flow | SoCal TRACON Request |
| 11/21/2017 | 00:00:00 | 01:07:59 | 01:07:59 | West Flow | Volume |
| 11/21/2017 | 06:09:00 | 06:29:59 | 00:20:59 | West Flow | SoCal TRACON Request |
| 11/22/2017 | 00:00:00 | 00:53:59 | 00:53:59 | West Flow | Volume |
| 11/22/2017 | 05:00:00 | 06:29:59 | 01:29:59 | West Flow | SoCal TRACON Request |
| 11/23/2017 | 00:00:00 | 00:34:59 | 00:34:59 | West Flow | Volume |
| 11/23/2017 | 06:17:00 | 06:29:59 | 00:12:59 | West Flow | SoCal TRACON Request |
| 11/24/2017 | 06:29:00 | 06:29:59 | 00:00:59 | West Flow | Westerly Operations Transition |
| 11/25/2017 | 00:00:00 | 02:55:59 | 02:55:59 | West Flow | Runway and Taxiway Closure |
| 11/25/2017 | 06:14:00 | 06:29:59 | 00:15:59 | West Flow | Unknown |
| 11/26/2017 | 00:00:00 | 06:29:59 | 06:29:59 | West Flow | Weather |
| 11/27/2017 | 00:00:00 | 06:29:59 | 06:29:59 | West Flow | Volume |
| 11/28/2017 | 00:00:00 | 06:29:59 | 06:29:59 | West Flow | Volume |
| 11/29/2017 | 00:00:00 | 01:08:59 | 01:08:59 | West Flow | Pending Runway Closure |
| 11/30/2017 | 00:00:00 | 00:20:59 | 00:20:59 | West Flow | Volume |

Note: This data is from the Federal Aviation Administration Air Traffic Control Tower Log. If the data is not available, the reason is listed as "Unknown".